

# Statistical Bulletin

Crime and Justice Series

A National Statistics Publication for Scotland

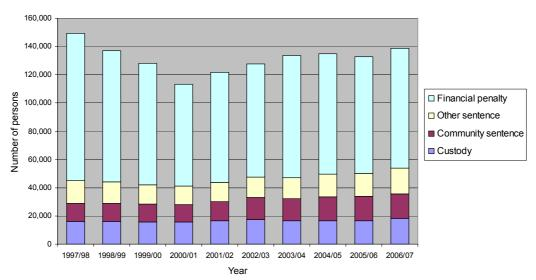


# CRIMINAL PROCEEDINGS IN SCOTTISH COURTS, 2006/07

#### 1 Introduction

- 1.1 This bulletin presents statistics on criminal proceedings concluded in Scottish courts during 2006/07 as well as information on motor vehicle offences and statistics on bail orders and offences. Additional detailed tables will be published as background statistics on the Scottish Government Crime and Justice Statistics webpages.
- 1.2 The main data source is the Scottish Police Services Authority (SPSA) Criminal History System. The figures given in this bulletin reflect the details of court proceedings as made available to and recorded at SPSA, and as provided to the Scottish Government as at October 2007. Any subsequent updates on court disposals made will be incorporated into future bulletins and therefore some figures for 2006/07 (in particular those relating to the High Court) are likely to be subject to minor revisions. Detailed notes on the statistics used in the bulletin are given in the Annexes. Figures are generally quoted to the nearest 100 in the text but are given precisely in the tables.

Chart 1: Number of persons with a charge proved in Scottish Courts by main penalty, 1997/98 to 2006/07



CON	ITENTS	Page
1.	Introduction	1
2.	Key Points for 2006/07	3
3.	Commentary: Criminal Court Proceedings in Context	5
4.	Commentary: Persons Proceeded Against	7
5.	Commentary: Persons Convicted	7
6.	Commentary: Sex and Age of Persons with a Charge Proved	8
7.	Commentary: Sentencing	9
8.	Commentary: Characteristics of Individual Offenders	13
9.	Commentary: Bail Orders and Offences	14
10.	Commentary: Motor Vehicle Offences	15
11.	Appendix of Tables	20
Note	es on Statistics Used in this Bulletin	
	exe A - Data Sources	53
	exe B - Data collection and coverage of the court proceedings data	55
	exe C - Understanding the Statistics in this Bulletin	57 50
Anne	exe D - Definitions and Classifications	59

## 2 Key Points for 2006/07

## Court proceedings

• A total of 153,900 persons were proceeded against in court, an increase of 5 per cent on 2005/06 and the highest figure since 1998/99.

#### **Verdicts**

• Ninety per cent of persons proceeded against in court had at least one charge proved against them or a plea of guilty accepted, a total of 138,800 convictions.

#### **Convictions**

- The total number of convictions was 138,800, an increase of 5 per cent compared with 2005/06. Of these, 61 per cent took place in sheriff summary courts.
- The number of persons convicted in the district and stipendiary magistrates courts (48,300) represented an increase of 2 per cent compared with 2005/06 but a decrease of 27 per cent compared with 1997/98.

#### Sentences

- The majority (85,000 or 61 per cent) of all convictions resulted in a financial penalty. Most of these were fines, although there were also 1,400 compensation orders issued. The average amount of fine imposed was £211 (excluding fines imposed upon companies). The average value of compensation orders imposed was £335.
- The number of custodial sentences imposed by courts was just under 18,200, a 9 per cent increase from 2005/06, and the highest figure recorded during the last 10 years. In both 2004/05 and 2005/06 community sentences outnumbered custodial sentences, however in 2006/07 there have been more custodial sentences. Over 80 per cent of all custodial sentences were for six months or less. The average length of determinate custodial sentences was just under seven months, slightly less than in previous years although the figure for 2006/07 may be an underestimate due to late recording of some High Court disposals.
- The number of convictions resulting in a community sentence was just under 17,400, similar to 2005/06. Community sentences mainly comprised sentences of a probation order (9,200) or a community service order (5,800).
- Female offenders accounted for 15 per cent of all convictions, 8 per cent of custodial convictions, 15 per cent of community sentences, 15 per cent of monetary sentences, and 26 per cent of other sentences (mainly admonitions).

### Characteristics of individual offenders

- The peak age for conviction was 18. Seven per cent of 18 year old males in the Scottish population were convicted for a crime or relevant offence (such as common assault or breach of the peace) on at least one occasion during 2006/07; the corresponding proportion for females was 1 per cent.
- Of the 53,550 individuals convicted at least once in 2006/07 for a crime or relevant offence, 65 per cent had at least one such previous conviction in the previous ten years; 12 per cent had over ten such previous convictions.

#### **Bail Orders and Offences**

- There were 63,400 bail orders made, an increase of 11 per cent from 2005/06 and 34 per cent from 2002/03. However, the number of bail orders granted expressed as a percentage of the numbers of crimes cleared up by the police has shown an overall increase from 7 per cent in 2002/03 to 8 per cent in 2006/07.
- About half (51 per cent) of bail orders made related to the main charges of crimes of dishonesty (20 per cent of all orders), common assault (20 per cent of all orders), and breach of the peace (12 per cent of all orders). Males accounted for 84 per cent of all orders made. Most bail orders made were issued at Sheriff Courts (89 per cent of all orders made).
- Of the total of 187,800 offences with a charge proved in 2006/07, 29,000 (15 per cent) had a bail aggravator recorded against them, indicating that these offences were committed while the offender was on bail, an increase of 1 percentage point from 2005/06. Crimes and offence categories with a relatively high percentage of bail aggravator recording include robbery (34 per cent), 'other' crimes of indecency (33 per cent), crimes against public justice (32 per cent) and crimes of dishonesty (28 per cent). Crimes and offences with a relatively low percentage of bail aggravator recording include lewd and indecent behaviour (5 per cent) and motor vehicle offences (7 per cent).

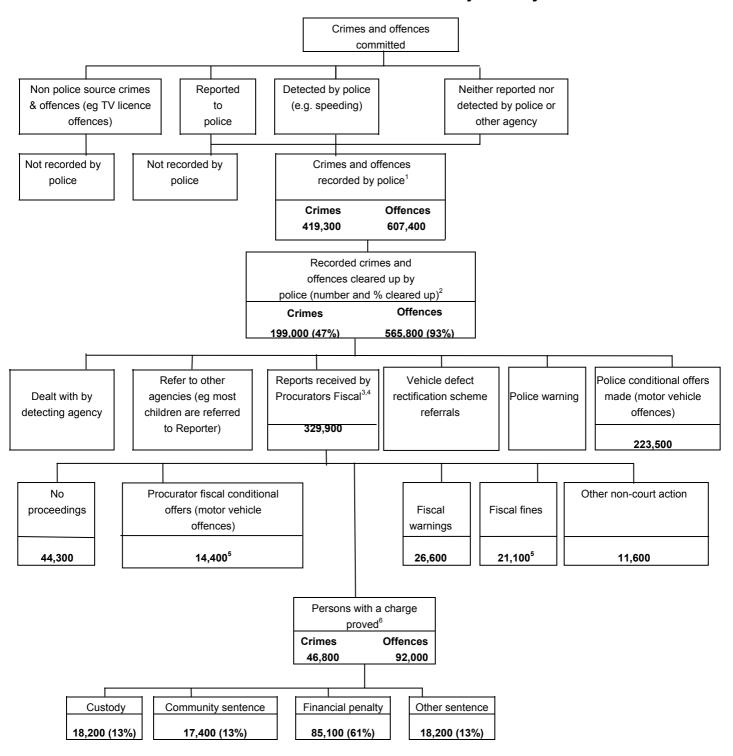
#### Motor vehicle offences

- The total number of motor vehicle offences recorded by the police was 375,000, a
  decrease of 1 per cent on the total for 2005/06. Speeding offences accounted for
  44 per cent of these offences.
- The police made an estimated 223,500 conditional offers of a fixed penalty, a decrease of 7 per cent compared with 2006/07. Sixty-three per cent of the offers related to speeding offences.
- The number of motor vehicle offences which resulted in a charge proved in court was 67,200, a decrease of 1 per cent compared with 2005/06. A fine was the most common penalty, imposed for 80 per cent of charges proved or accepted. In addition to the main penalty imposed, 32 per cent of offences resulted in a disqualification from driving and a further 48 per cent in an endorsement of the offender's driving licence.
- The average fine imposed for motor vehicle offences with a charge proved was £182, while the average length of driving ban imposed was 20 months.
- An estimated 105,300 fixed penalty notices were issued by the police for stationary vehicle offences, 62 per cent of which were for parking and waiting offences and 32 per cent for failing to display a road tax disc. The total number of fixed penalty notices increased by 6 per cent compared with 2005/06, however much of the long term decrease in the number of notices issued in recent years has reflected the decriminalisation of parking infringements in particular areas.
- The total number of penalty charge notices for parking infringements issued in 2006/07 by those councils which operated these civil penalty schemes was 481,900, a decrease of 12 per cent compared with 2005/06. Revenues from these notices and from vehicle removals totalled £13.6 million in 2006/07.

# 3. Commentary: Criminal Court Proceedings in Context (Table 1, Chart 2)

- 3.1 Chart 2 and Table 1 provide a summary of known action in the criminal justice system. The total number of crimes recorded by the police in 2006/07 was 419,300, less than half of one per cent more than in 2005/06. The total remains well below the 2004/05 figure of 438,100, and is generally lower than figures over the last quarter century where there have been only 4 years with lower totals. The number of crimes cleared up by the police increased by 4 per cent from 190,900 in 2005/06 to 199,000 in 2006/07. The number of offences recorded by the police increased by 1 per cent from 599,900 in 2005/06 to 607,400 in 2006/07.
- 3.2 "Clear-ups" do not necessarily result in a report being made by the police to the procurator fiscal. For example, where the alleged offender is a child, a referral will normally be made to the Reporter to the Children's Panel. The vehicle defect rectification scheme operated by police forces offers the owners of defective vehicles the opportunity to avoid a report being made to the procurator fiscal, and the consequent possibility of court proceedings, by having their vehicle repaired within a given period. An alternative to court proceedings for moving motor vehicle offences is the police conditional offer of a fixed penalty. In 2006/07 there were an estimated 223,500 police conditional offers, 7 per cent less than in 2005/06. It is not known how many alleged offenders are dealt with informally by the police or by other agencies, rather than the procurator fiscal.
- 3.3 Referrals or reports may often include more than one crime or offence, and in the case of reports to the procurator fiscal may also involve more than one person. There is thus no direct relationship between the number of crimes and offences recorded by the police and the number of disposals resulting from the action of other agencies within the criminal justice system. In addition, many offences such as Wireless Telegraphy Act or Communications Act offences (failure to pay a television licence) are not recorded by the police in the first instance. Where crimes or offences are recorded and cleared up by the police, procurator fiscal or other action does not necessarily occur in the same year. In 2006/07, the number of reports received by the procurator fiscal was just over 329,900, a decrease of 3 per cent compared with 2005/06.
- 3.4 Prosecution in court is only one of a range of possible options the procurator fiscal has for dealing with persons who have been charged. Other actions include the use of fiscal warnings, diversion to social work, the use of conditional offers of a fixed penalty for a range of motor vehicle offences, the "fiscal fine" for less serious non-motor vehicle offences, sending cases to the Reporter to the Children's Panel or a decision to take no proceedings.

Chart 2: Overview of action within the criminal justice system 2006/07 1



- 1. Figures rounded to the nearest 100
- 2. Crimes recorded in 2006/07 may not be cleared up or dealt with until 2007/08 or later.
- 3. A report to the procurator fiscal may involve more than one crime or offence and more than one alleged offender.
- 4. The total number of reports to the fiscal includes reports on non-criminal matters such as sudden deaths.
- 5. Figures relate to cases which were closed as offer accepted.
- 6. Figures for persons with a charge proved count the number of occasions on which a person is convicted.

A number of outcomes may result in subsequent prosecutions or referrals to other agencies, for example if a condition such as payment of a fixed penalty is not complied with. For simplicity, these pathways are not shown in the diagram.

# 4 Commentary: Persons Proceeded Against (Tables 1 and 2)

(Unless otherwise stated, references in this bulletin to the type of crime or offence for which a person is proceeded against or convicted relate to the main charge involved. For the definition of main charge, see Annexe C. The final column of Table 4a provides counts of individual offences with a charge proved regardless of whether or not they were the main offence involved. More detailed information on individual motor vehicle offences with a charge proved is also included in Section 10.)

- 4.1 In 2006/07, the total number of persons proceeded against increased by 5 per cent to an estimated 153,900. This figure is 10 per cent below the figure of 170,600 recorded for 1997/98.
- 4.3 An estimated 90 per cent of persons proceeded against in court in 2006/07 were convicted of at least one charge, a total of 138,800 convictions. Two per cent were acquitted on a "not guilty" verdict, and 1 per cent on a "not proven" verdict. The remaining 7 per cent either had their case deserted by the prosecution or a plea of "not guilty" accepted.
- 4.4 Acquittal rates vary by type of crime. In 2006/07, seventeen per cent of those proceeded against in court for serious assault or attempted murder, 25 per cent of those proceeded against for indecent assault and 49 per cent of those proceeded against for rape or attempted rape were acquitted following a "not guilty" or "not proven" verdict. Twenty-two per cent of persons proceeded against for theft of a motor vehicle had a plea of not guilty accepted or had the case against them deserted. By contrast, 95 per cent of persons proceeded against in court for motor vehicle offences were convicted in 2006/07, with only 1 per cent acquitted on a "not guilty" verdict and most of the remaining prosecutions either being deserted or having a plea of "not guilty" accepted.
- 4.5 Of those persons acquitted in 2006/07 after trial, 19 per cent received a "not proven" verdict. This proportion varied by type of crime: for example, it was higher than average for crimes of indecency (36 per cent), fire-raising (27 per cent), serious assault and attempted murder (26 per cent) and robbery (27 per cent); it was lower than average for speeding offences (3 per cent), homicide (7 per cent) and housebreaking (8 per cent).

# 5. Commentary: Persons Convicted (Tables 3, 4a and 4b)

- 5.1 The total number of convictions in 2006/07 was 138,800, an increase of 5 per cent compared with 2005/06. Of these, 85,000 (61 per cent of the total) took place in sheriff summary courts.
- 5.2 The more serious cases are dealt with in the High Court or by a sheriff sitting with a jury. Just under 5,600 persons were convicted in these courts in 2006/07, 4 per cent of the total. Recording delays mean that the figures for High Court convictions in 2006/07, and to a lesser extent 2005/06, may be underestimates.
- 5.3 In 2006/07, a total of 48,300 persons were convicted in the district courts or in the stipendiary magistrates court that operates in Glasgow. This represented an increase of 2 per cent compared with the previous year but a decrease of 27 per cent compared with 1997/98.

- Within crime categories, increases between 2005/06 and 2006/07 were recorded for 'other' non-sexual crime of violence which includes offences related to threats and extortion and child cruelty (up 15 per cent to 314), fire-raising and vandalism (up 9 per cent to 5,400), crimes against public justice (up 25 per cent to 7,200), drugs offences (up 16 per cent to 8,800), common assault (up 7 per cent to 15,400), breach of the peace (up 7 per cent to 18,100), and speeding offences (up 9 per cent to 13,400). Decreases included the combined category of serious assault and attempted murder (down 8 per cent to 1,400), rape and attempted rape (down 26 per cent to 45), fraud (down 5 per cent to 1,180), drunkenness (down 11 per cent to 261), unlawful use of vehicle (down 9 per cent to 13,400), and 'other' motor vehicle offences (down 7 per cent to 4,600).
- 5.5 Excluding breach (of social work orders) proceedings, the 138,800 convictions in 2006/07 involved a total of 187,800 individual offences where the charge was proved. On average there were 1.35 charges proved for each conviction.

# 6 Commentary: Sex and Age of Persons with a charge proved (Tables 5, 6(a) and 6(b))

- 6.1 Between 2005/06 and 2006/07, the overall number of convictions per 1,000 population increased from 55 to 58 for males and remained at 10 for females. The number of convictions per 1,000 population in 2006/07 was generally lower than it was ten years previously for younger offenders but higher for older offenders.
- 6.2 Males accounted for 85 per cent of all convictions in 2006/07 (excluding companies); more males than females were convicted in almost all crime and offence categories. The main exception to this pattern was 'other' crimes of indecency, where females accounted for 73 per cent of what are mainly offences related to prostitution. The other categories where females formed a higher than average proportion of those convicted included 'other' non-sexual crimes of violence (41 per cent), fraud (34 per cent), shoplifting (27 per cent), and 'other' miscellaneous offences (26 per cent).
- 6.3 For males and females aged under 21, 12 per cent and 17 per cent respectively of convictions in 2006/07 were for crimes of dishonesty. Thirteen per cent and 23 per cent respectively were for common assault. Over half (58 per cent) of convictions for theft of a motor vehicle involved males aged under 21. Convictions for motor vehicle offences accounted for a much higher proportion of total convictions for those aged over 30 (43 per cent for males and 37 per cent for females) than they did for the under 21 age group (20 per cent for males and 14 per cent for females).

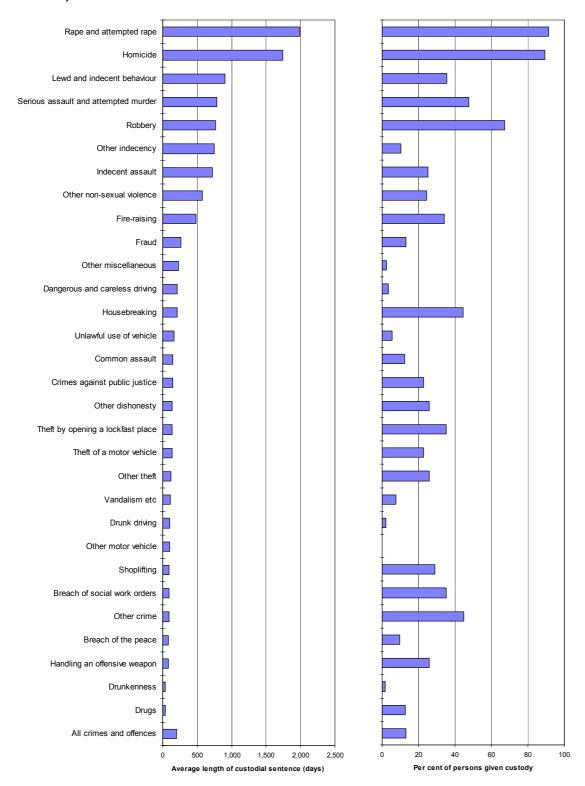
(An individual may be proceeded against on more than one occasion over the course of the year, with several charges involved on each occasion. Persons aged under 21 are more likely than older offenders to be convicted on a number of occasions and hence to be counted more than once. Section 8 provides information on the characteristics of individuals in each age group who were convicted in 2006/07.)

# 7 Commentary: Sentencing (Tables 7 to 12, Charts 3 and 4)

#### Custodial sentences

- 7.1 The overall number of convictions resulting in a custodial sentence in 2006/07 was just under 18,200, an increase of 9 per cent on the figure for 2005/06, and the highest figures recorded during the last 10 years.
- 7.2 Custody is the most frequently used sentence for most types of crime involving violence. Excluding homicide, rape and attempted rape, the categories with the highest proportions of convictions resulting in a custodial sentence in 2006/07 were robbery (70 per cent), housebreaking (51 per cent) and serious assault (50 per cent).
- 7.3 The average length of determinate custodial sentences over most of the last decade has been between seven and eight months and was just under seven months in 2006/07. Over half (55 per cent) of all custodial sentences in 2006/07 were for three months or less; 81 per cent were for six months or less. Crimes of violence and crimes of indecency were the most likely to attract long custodial sentences. Only 1 per cent of custodial sentences for crimes of dishonesty were for over two years whereas the corresponding proportions for non-sexual crimes of violence and crimes of indecency were 39 per cent and 52 per cent respectively. In 2006/07, drug offences accounted for 19 per cent of all custodial sentences of four years or more.

Chart 3: Average sentence length<sup>1</sup> and per cent of custody by type of crime or offence, 2006/07



<sup>1</sup> Excludes life sentences and indeterminate detention

### Community sentences

- 7.4 The total number of convictions resulting in a community sentence in 2006/07 totalled just under 17,400, similar to 2005/06. Over the last ten years, the use of community sentences has generally increased as a proportion of all sentences imposed by the courts: they accounted for 13 per cent of all sentences in 2006/07 compared with 8 per cent in 1997/98. In both 2004/05 and 2005/06 community sentences outnumbered custodial sentences, however in 2006/07 there have been more custodial sentences.
- 7.5 In 2006/07, the number of convictions resulting in a probation order (including probation with a requirement that the offender shall perform unpaid work) was just over 9,200 (2 per cent less than in 2005/06). The proportion of convictions resulting in an offender being placed on probation was highest for indecent assault (39 per cent) followed by lewd and indecent behaviour (38 per cent) and 'other violence' (25 per cent).
- 7.6 The number of convictions in 2006/07 resulting in a community service order was just under 5,800, an increase of 2 per cent compared with 2005/06. In 2006/07, the categories with the highest proportion of convictions resulting in a community service order were serious assault and attempted murder (19 per cent), handling an offensive weapon (16 per cent), fire-raising (14 per cent) and fraud (13 per cent). The average length of community service order imposed in 2006/07 was 147 hours.
- 7.7 Other forms of community sentence were available to courts in a number of areas in 2006/07. These included restriction of liberty orders (1,300 sentences) and drug treatment and testing orders (900 sentences), supervised attendance orders of first instance (just over 100 sentences) and a small number of Community Reparation Orders and Antisocial Behaviour Orders.

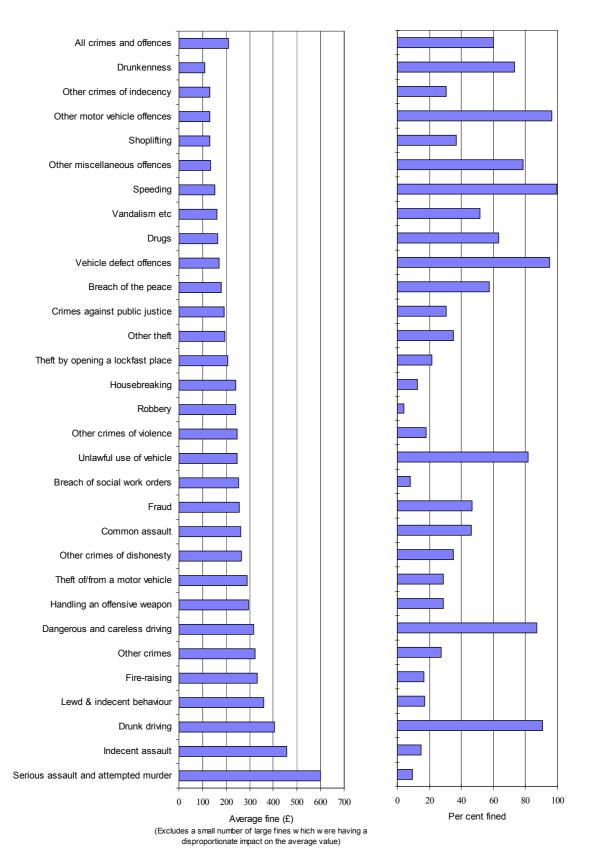
### Financial penalties

- 7.8 Between 1997/98 and 2006/07, the use of fines, the most common main penalty imposed by courts, has generally fallen as a proportion of all penalties imposed. This is in part a result of those offences most likely to be punished by fines increasingly being dealt with outside the court, for example by police conditional offers or "fiscal fines". Fines were the main penalty imposed in 60 per cent of convictions in 2006/07, one percentage point less than the proportion in 2005/06 and nine percentage points below the figure recorded for 1997/98. In 2006/07, a fine was the most frequent penalty imposed in convictions for motor vehicle offences (91 per cent), 'other' offences (79 per cent), drunkenness (73 per cent), drugs offences (63 per cent), and breach of the peace (57 per cent).
- 7.9 Excluding cases where a company was fined, the average fine imposed by courts in 2006/07 was £211, an increase of under 1 per cent compared with the average in 2005/06 (£212). The average compensation order imposed by courts either as main or secondary penalty was £335, a 19 per cent increase compared with the average in 2005/06 (£282).

### Other sentences

7.11 In 2006/07, admonition was the main penalty in 12 per cent of convictions, one percentage point higher than in 2005/06 and two percentage points higher than in 1997/98. This type of sentence was a relatively frequent outcome in convictions for the 'other' crimes of indecency category (46 per cent of convictions), the 'other' violence category (25 per cent of convictions), crimes against public justice (24 per cent), drunkenness (22 per cent) and breach of the peace (21 per cent).

Chart 4: Average fine and per cent fined by type of crime or offence, 2006/07<sup>(1)</sup>



<sup>1</sup> Excludes homicide and rape

### Sentencing by sex and age of offender

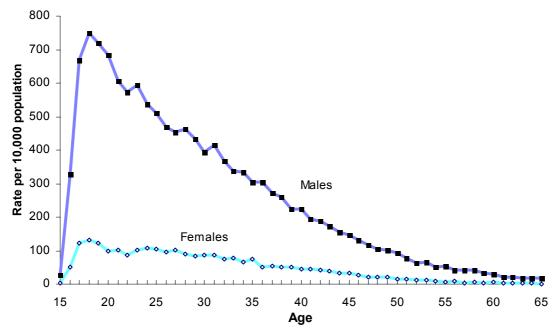
- 7.12 The pattern of penalties imposed in 2006/07 varied with the age and gender of the offender. This is likely to reflect the different patterns of offending and conviction histories of the different groups of offenders. While males accounted for 85 per cent of all convictions (excluding companies) in 2006/07, they represented 92 per cent of custodial convictions. Females accounted for 15 per cent of all convictions (excluding companies) and 26 per cent of other sentences (mainly admonition).
- 7.13 Between 2005/06 and 2006/07, the number of convictions resulting in a custodial sentence increased by 9 per cent. The largest percentage increase was in females under 21 (up by 70 percent). Females aged 21-30 also showed an increase (up by 11 per cent), though females over 30 showed a decrease (down by 16 per cent). For males, all age categories showed an increase, the largest being for those over 30 (up by 12 per cent).
- 7.14 Between 2005/06 and 2006/07, the number of convictions resulting in a community sentence increased by 1 per cent (to 14,700) for males but decreased by 5 per cent (to 2,700) for females. Decreases were recorded for all sex and age categories, except for males aged under 21 (up 8 per cent to 4,900) and females aged under 21 (up 13 per cent to just under 700).
- 7.15 Between 2005/06 and 2006/07, the number of convictions resulting in a financial penalty increased by 3 per cent (to 72,300) for males and by 1 per cent (to 12,500) for females. Increases were recorded for all age categories, the highest being males aged 21-30 (up 5 per cent to 25,300) and females aged under 21 (up 5 per cent to 1,600).

# 8 Commentary: Characteristics of Individual Offenders (Tables 13,14, Chart 5)

- 8.1 The preceding sections of the bulletin generally present information in terms of persons convicted in court for all crimes and offences. In those statistics, each occasion on which a person is convicted is counted once, so that one individual offender may be counted on a number of occasions throughout the year. It is possible to analyse convictions for crimes and certain offences (common assault, breach of the peace, racially aggravated conduct and harassment, firearms offences and social security offences) by individual offender. This section presents information on the 53,550 individual offenders who were convicted for these crimes and offences on at least one occasion in 2006/07.
- 8.2 About a quarter of the 53,550 individual offenders in 2006/07 accounted for half of the 81,300 convictions in 2006/07.
- 8.3 In 2006/07, the peak age for convictions was 18. The proportion of 18 year olds in the Scottish population who were convicted on at least one occasion for a crime or relevant offence was much higher for males (7 per cent) than females (1 per cent).
- 8.4 Of the 53,550 individuals convicted at least once in 2006/07 for a crime or relevant offence, 65 per cent had accumulated at least one previous conviction for these crimes and offences in the period 1997/98 to 2006/07, including 12 per cent with over 10 such previous convictions. This latter proportion was higher for males (12 per cent) than for females (8 per cent), and was highest for the 21-30 year old age group (19 per cent).
- 8.5 Sixty-eight per cent of the 6,900 individuals sentenced to custody (for their most recent conviction) in 2006/07 for a crime or relevant offence had at least one previous

custodial conviction for these crimes and offences in 1997/98 to 2006/07. Sixty-two per cent of this group of offenders had previously received a community sentence; and 40 per cent had previously been convicted before the High Court or a Sheriff and Jury Court.

Chart 5: Individual offenders per 10,000 population with one or more charges proved in court in 2006/07 for a crime or relevant offences



# 9 Commentary: Bail Orders and Offences (Tables 15 to 19)

- 9.1 The total number of bail orders made in 2006/07 was 63,400, an increase of 11 per cent from 2005/06. Increases between these two years have been greatest for the main charge categories of 'other' crimes (which includes crimes against public justice) (up 20 per cent), handling an offensive weapon (up 20 per cent), and common assault (up by 16 per cent). There has been a decrease for the category of crimes of indecency (down by 2 per cent).
- 9.2 In terms of longer-term trends, the 63,400 bail orders made in 2006/07 represented an increase of 34 per cent since 2002/03. Increases over this period have been greatest for the main charge categories of miscellaneous offences (up 80 per cent to 3,400), breach of the peace (up 71 per cent to 7,300), handling an offensive weapon (up 71 per cent to 3,400) and common assault (up 67 per cent to 12,700). The category of crimes of dishonesty showed a decrease over this time period (down by 4 per cent to 12,500), while the category of motor vehicle offences has remained at a similar level (4,300 bail orders).
- 9.3 The number of bail orders granted expressed as a percentage of the numbers of crimes cleared up by the police has shown an overall increase from 7 per cent in 2002/03 to 8 per cent in 2006/07. The percentage use of bail orders varies by each type of offence category, for instance the number of bail orders made in 2006/07 for non-sexual crimes of violence represented 50 per cent of all crimes cleared up for this type of offence over that period, while the number of bail orders made for motor vehicle offences represented only 1 per cent of all crimes cleared up for that type of offence.
- 9.4 Over half (51 per cent) of the total number of bail orders made in 2006/07 were accounted for by those where the main charge was a crime of dishonesty (20 per cent of all orders), common assault (20 per cent of all orders), and breach of the peace (12 per

cent of all orders). Males received 84 per cent of all orders made. Those aged 21-30 and over 30 received 36 per cent and 39 per cent respectively of all orders made. Most (89 per cent) bail orders made in 2006/07 were issued at Sheriff Courts, with District (including Stipendiary) Courts making up most of the remainder.

- 9.5 Of the total of 187,300 offences with a charge proved in 2006/07, 29,000 (15 per cent) had a bail aggravator recorded against them, indicating that these offences were committed while the offender was on bail, an increase of 1 percentage point from 2005/06. Crimes and offence categories with a relatively high percentage of bail aggravator recording include robbery (34 per cent), 'other' crimes of indecency (33 per cent), crimes against public justice (32 per cent) and crimes of dishonesty (28 per cent). Crimes and offences with a relatively low percentage of bail aggravator recording include lewd and indecent behaviour (5 per cent) and motor vehicle offences (7 per cent).
- 9.6 Bail-related offences other than committing an offence on bail covers the offences of breach of bail conditions and failure to appear in court after being granted bail. A total of 7,400 of these offences had a charge proved in 2006/07, an increase of 24 per cent compared with 2005/06. However when looked at as a percentage of bail orders granted, the value for 2006/07 (12 per cent) was a 1 percentage point increase from 2005/06 (11 per cent), and was at a similar level to 2002/03 (12 per cent). For the number of bail-related offences, the main increases from 2005/06 to 2006/07 were seen in Sheriff Summary Court offences (up 26 per cent to 6,800), offences relating to those aged under 21 (up 44 per cent to 2,500), and offences where the offender was male (up 26 per cent to 6,600).

# 10.1 Commentary: Motor Vehicle Offences: Context (Table 20)

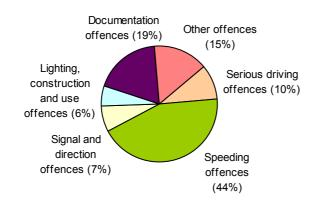
- 10.1.1 Most motor vehicle offences are dealt with by means other than court proceedings. Table 20 shows the numbers of offences which were dealt with by various means for the period 1997/98 to 2006/07. Further information on offences recorded, alternatives to prosecution and offences proceeded against in court is given in sections 10.2 to 10.7. Stationary vehicle offences, mainly parking offences, for which police fixed penalty notices are issued, are **not** included in the figures for recorded offences. However, moving offences such as speeding offences which are dealt with via the police and procurator fiscal conditional offer system **are** included. Further details of fixed penalty notices issued for stationary vehicle offences are given in section 10.5.
- 10.1.2 Non-payment of a procurator fiscal or police conditional offer of a fixed penalty is usually followed by prosecution. Consequently there is an overlap between conditional offers made and offences proceeded against in court.
- 10.1.3 The number of licensed motor vehicles in Scotland increased by over a quarter (28 per cent) between 1997/98 and 2006/07 when it reached almost 2.6 million. However the number of recorded offences per 1,000 licensed vehicles in 2006/07 was 145, the lowest annual figure in the last 10 years. There has been a general trend away from court proceedings against motor vehicle offences (number of charges proved in 2006/07 were around a fifth lower than in 1997/98) towards the use of alternatives to prosecution such as police and fiscal conditional offers of fixed penalties.

# 10.2 Commentary: Motor Vehicle Offences Recorded by the Police (Table 21, Chart 6)

10.2.1 The number of motor vehicle offences recorded by the police in each of the years 1997/98 and 2002/03 to 2006/07 is shown in Table 21. These figures include offences in respect of which either the police or the procurator fiscal made a conditional offer of a fixed penalty (mainly *moving* vehicle offences). They do not include *stationary* vehicle offences (mainly parking and waiting offences) which are dealt with by the police or traffic wardens through the issuing of police fixed penalty notices. For information on stationary vehicle offences, see Section 10.5.

10.2.2 The total number of motor vehicle offences recorded in 2006/07 was 375,000, a decrease of 1 per cent on the 2005/06 total. Forty-four per cent of all motor vehicle offences recorded by the police in 2006/07 related to speeding offences. Changes in the figures for individual offence categories may arise because of changes in the level of enforcement or police deployment

Chart 6: Motor vehicle offences recorded by police in Scotland, 2006/07

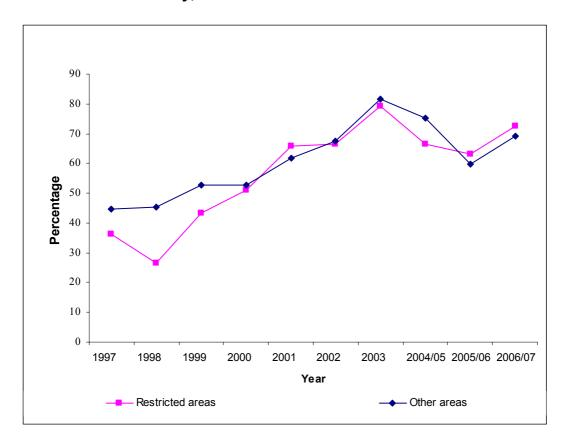


Number of motor vehicle offences recorded: 375,033

# 10.3 Commentary: Motor Vehicle Offences - Alternatives to Prosecution (Tables 22 and 23, Chart 7)

- 10.3.1 In many instances, where the offence is of a more minor nature, the offender is not prosecuted in court. There are several alternatives to prosecution which are available in Scotland. The main ones for road traffic offences being the vehicle defect rectification scheme, under which drivers of vehicles are given a set period of time to repair their vehicle, and conditional offers of a fixed penalty which can be given by the procurator fiscal or by the police.
- 10.3.3 The police made an estimated 223,500 conditional offers of a fixed penalty, a decrease of 7 per cent compared with 2005/06. Sixty-three per cent of the offers related to speeding offences. A total of around 14,000 reports to Procurators Fiscal in 2006/07 resulted in the acceptance of a conditional offer of a fixed penalty for moving vehicle offences.
- 10.3.4 Since the mid 1990s, an increasing proportion of the police conditional offers of a fixed penalty related to offences which had been detected automatically e.g. via a speed camera. The number of offences that are detected automatically will fluctuate according to the number of cameras that are in operation at any given time, as well as police campaigns and trends in driver behaviour.

Chart 7: Police conditional offers made for speeding offences: % where offence detected automatically, 1997-2006/07



# 10.4 Commentary: Motor Vehicle Offences - Offences with a Charge Proved (Table 24 and Table 4(a))

10.4.1 In 2006/07, the total number of individual motor vehicle offences with a charge proved in court was 67,200, a decrease of 1 per cent compared with 2005/06. For 45,000 persons, a motor vehicle offence was the main offence with which they were charged.

10.4.2 Offence categories with the largest decreases between 2005/06 and 2006/07 included vehicle excise licence offences (down 76 per cent to 400), 'other' offences (down 55 per cent to 700) and failing to provide breath specimen at the roadside (down 13 per cent to just over 200). The largest increases included the offences of failing to provide information to identify driver (up 32 per cent to just under 300), mobile phone offences (up 31 per cent to over 900), and traffic direction offences (up 23 per cent to just under 1,300).

### Penalties imposed (Tables 25-27)

- 10.4.3 In 2006/07, an estimated 80 per cent of all motor vehicle offences proceeded against resulted in the charge being proved or accepted. A fine was the most common penalty: Eighty per cent of offences proved or accepted resulted in a fine, 13 per cent resulted in an admonition and 3 per cent resulted in a custodial sentence.
- 10.4.4 While 3 per cent of all motor vehicle offences with a charge proved or accepted in 2006/07 resulted in a custodial sentence, the corresponding proportion was higher for driving while disqualified (38 per cent), and dangerous driving (19 per cent).
- 10.4.5 In addition to the main penalty imposed, 32 per cent of offences resulted in an outright disqualification or disqualification under the 'totting up' procedure (this is a procedure by which drivers who obtain 12 or more penalty points for offences committed within a three year period are disqualified from driving). A further 48 per cent of offences resulted in endorsement of penalty points on the driver's licence. Forty per cent of disqualifications were for drunk driving and a further 29 per cent were for failing to have third party insurance. This latter category also accounted for 26 per cent of all endorsements issued. For speeding offences endorsement is obligatory in all but exceptional circumstances and is generally imposed with a fine.

#### **Fines**

10.4.6 Excluding the small number of cases where no separate figure was available, the average fine imposed in 2006/07 for motor vehicle offences which resulted in a fine was £182. Nine per cent of fines were for £50 or less while 12 per cent were in excess of £300. Unsurprisingly, the largest fines were imposed for more serious types of offences: the average fines for dangerous driving, drunk driving offences and driving while disqualified were £380, £353 and £340 respectively. The total amount of fines imposed by Scottish courts for motor vehicle offences in 2006/07 was estimated to be £9.8 million.

#### **Disqualifications**

- 10.4.7 In 2006/07, a total of just under 21,500 motor vehicle offences resulted in the offender being disqualified from driving. Of those offences for which a separate period of disqualification was identifiable 44 per cent resulted in disqualification for more than 12 months. One hundred and four led to disqualification for life and 437 resulted in the offender being disqualified until they had retaken their driving test.
- 10.4.8 Seventy-three per cent of disqualifications for over three years were imposed for drunk driving or driving while already disqualified. Dangerous driving and failure to insure against third party risks accounted for a further 15 per cent and 10 per cent respectively of disqualifications of this length.
- 10.4.9 For those offences for which a determinate period of disqualification was given, the average period of disqualification in 2006/07 was 20 months. However, for the offence of driving while disqualified the average period imposed was 40 months.

# 10.5 Commentary: Police Fixed Penalty Notices for Stationary Vehicle Offences (Tables 28 and 29)

10.5.1 To enable the offender to discharge liability for prosecution for stationary vehicle offences such as unlawful parking or failure to display a valid vehicle excise licence (road tax disc), the police and traffic wardens may issue fixed penalty notices. In 2006/07, an estimate of 105,300 such notices were issued, 6 per cent more than in 2005/06. Much of the decrease in the number of fixed penalty notices issued since 1997 reflects the decriminalisation of parking infringements in some areas, further details in section 10.6 below.

# 10.6 Commentary: Civil Penalty Charge Notices for Parking Infringements (Tables 30 and 31)

- 10.6.1 Most parking infringements in the City of Edinburgh, Glasgow City, Perth & Kinross, Aberdeen City, Dundee City and South Lanarkshire council areas have been dealt with as a civil matter, as from October 1998, October 1999, October 2002, March 2003, April 2004 and February 2005 respectively.
- 10.6.2 The total number of penalty charge notices for parking infringements issued in 2006/07 by those councils which operate these civil penalty schemes was 481,900, a decrease of 12 per cent compared with 2005/06. Revenues from these notices and from vehicle removals totalled £13.6 million in 2006/07.
- 10.6.3 In 2006/07, City of Edinburgh (44 per cent) and Glasgow City (33 per cent) accounted for the great majority of penalty charge notices issued for parking infringements.

#### 10.7 Commentary: Other Offences Related to Motor Vehicles (Table 32)

- 10.7.1 Certain crimes related to motor vehicles are not included within the group of motor vehicle offences in the Scottish Government classification of crimes and offences. These are causing death by dangerous driving, causing death by careless driving when under the influence of drink or drugs and reckless driving (common law).
- 10.7.2 In 2006/07, the police recorded 37 crimes of causing death by dangerous driving and 1 crime of causing death by careless driving when under the influence of drink or drugs.
- 10.7.3 In 2006/07, 12 persons were convicted where the main offence was causing death by dangerous driving and 5 by careless driving when under the influence of drink or drugs. Custodial sentences were passed in all but four of these cases. No convictions were recorded for 2006/07 with reckless driving (common law) as the main offence.
- 10.7.4 Note that the statistics dealing with recorded crime and court proceedings are not directly comparable as a crime may be recorded by the police in one year and court proceedings concluded in a subsequent year.

# 11. Appendix of Tables

Table 1 Summary of known action, 1997/98-2006/07

### Persons proceeded against

Table 2 Persons proceeded against in court by main crime/offence and estimated outcome, 2006/07

#### Persons convicted

Table 3	Persons with a charge proved by type of court, 1997/98-2006/07
Table 4(a)	Persons with a charge proved by main crime/offence, 1997/98-2006/07 (Numbers)
Table 4(b)	Persons with a charge proved by main crime/offence, 1997/98-2006/07 (Index)
Table 5	Persons with a charge proved per 1,000 population by sex and age, 1997/98-2006/07
Table 6(a)	Males with a charge proved by main crime/offence and age, 2006/07
Table 6(b)	Females with a charge proved by main crime/offence and age, 2006/07

# Sentencing

Sententing	
Table 7	Persons with a charge proved by main penalty, 1997/98-2006/07
Table 8(a)	Persons with a charge proved by main crime/offence and main penalty, 2006/07 (Numbers)
Table 8(b)	Persons with a charge proved by main crime/offence and main penalty, 2006/07 (Row and column percentages)
Table 9	Percentage of persons with a charge proved receiving custodial sentences by main crime/offence, 1997/98-2006/07
Table 10	Persons receiving a custodial sentence by main crime/offence and length of sentence, 2006/07
Table 11	Persons with a charge proved by main penalty, sex and age, 2006/07
Table 12	Persons (excluding companies) with a charge proved by main penalty, sex and age, 1997/98-2006/07

#### Individual offenders

Table 13	Individual offenders with at least one charge proved in 2006/07 for a crime or relevant
	offence*, by sex, age and number of convictions
Table 14	Individual offenders with a charge proved for a crime or relevant offence* in 2006/07, by sex,
	age and number and type of previous convictions in 1997/98-2006/07
* common ass	ault breach of the peace, racially aggravated conduct or barassment, firearm offences or

<sup>\*</sup> common assault, breach of the peace, racially aggravated conduct or harassment, firearm offences or social security offences

# Bail orders and offences

Table 15	Bail orders made by main charge, 2002/03-2006/07
Table 16	Bail orders made by main charge, sex and age, 2006/07
Table 17	Bail orders made by type of court, 2002/03-2006/07
Table 18	Offences with a charge proved in 20005/06 and 2006/07 which have a bail aggravator recorded
Table 19	Bail-related offences with a charge proved, 2002/03 to 2006/07

# Motor vehicle offences

Motor vehicle	offences
Table 20	Vehicles, offences and penalties, 1997/98-2006/07
Table 21	Motor vehicle offences recorded by the police by type of offence, 1997/98-2006/07
Table 22	Police conditional offers for moving vehicle offences by type of offence, 1996-2006/07
Table 23	Police conditional offers for moving vehicle offences: percentage of offences detected automatically, 1996-2006/07
Table 24	Motor vehicle offences with a charge proved by type of offence, 1997/98-2006/07
Table 25	Motor vehicle offences proceeded against by type of offence and result of proceedings, 2006/07
Table 26	Amount of fine imposed by type of offence and level of fine(£), 2006/07
Table 27	Disqualification period by type of offence and length of disqualification, 2006/07
Table 28	Police fixed penalty notices issued for stationary vehicle offences by type of offence, 1997/98-2006/07
Table 29	Police fixed penalty notices issued for stationary vehicle offences: subsequent outcome, 1997/98-2006/07
Table 30	Penalty charge notices for parking infringements, 2002-2006/07
Table 31	Penalty charge notices for parking infringements by council area, 2006/07
Table 32	Causing death by dangerous driving or careless driving when under the influence of drink or

drugs: crimes recorded by the police and persons with a charge proved, 1997/98-2006/07

### Summary of known action, 1997/98 - 2006/07

Table 1 Thousands

										nousanas
	1997/98	1998/99	1999/00	2000/01	2001/02	2002/03	2003/04	2004/05	2005/06	2006/07
Crimes and offences recorded by the police										
Crimes	421	434	435	418	426	418	414	438	418	419
Offences	496	520	499	496	532	524	616	639	600	607
Crimes and offences cleared up by the police										
Crimes	167	187	188	186	191	193	196	195	191	199
Offences	480	502	478	474	510	502	592	595	558	566
Crimes and offences dealt with by:										
Offence referrals to Reporter to Children's Panel <sup>1</sup>	28	28	31	27	29	30	34	36	38	36
Offences dealt with under Vehicle Defect Rectification Scheme <sup>2</sup>	31	35	31	n/a						
Police conditional offers (Motor vehicle Offences)	124	152	168	160	175	161	231	281	241	223
Procurator Fiscal action <sup>3</sup> Total reports received <sup>4</sup>	289	295	286	281	276	304	321	323	339	330
Fiscal warnings	23	22	18	19	19	16	22	32	33	26
Conditional offers (Motor vehicle offences) 5	8	9	8	7	8	6	9	10	10	14
Fiscal fines <sup>5</sup>	19	19	16	18	20	24	30	23	18	21
Diversion	1	1	1	1	1	1	1	1	2	2
No proceedings	35	41	44	44	43	51	44	61	49	44
Persons proceeded against in court <sup>6</sup>	171	156	148	132	140	138	147	149	147	154

<sup>1</sup> Includes referrals from the procurator fiscal; a referral may relate to more than one offence.

<sup>2</sup> Includes estimated data.

<sup>Figures shown for 1997/98 are for calendar year 1997.
Includes reports on deaths etc.
Figures relate to cases which were closed as offer accepted
1999/00 and 2000/01 have an estimated shortfall of around 3,300 proceedings in total - see Annexe B note 5</sup> 

# Persons proceeded against in court by main crime/offence by main crime/offence and percentage outcome of court proceedings, 2006/07 <sup>1</sup>

Table 2

Main crime or offence	PNGA <sup>2,3</sup> or deserted	Acquitted not guilty	Acquitted not proven	Charge proved	Total	Not proven as % of all acquitted
All crimes and offences	7	2	1	90	100	19
All crimes	9	3	1	88	100	21
Non-sexual crimes of violence Homicide Serious assault and attempted murder Robbery Other	10 4 10 10 13	<b>10</b> 11 13 6 7	3 1 4 2 2	<b>76</b> 85 74 82 78	100 100 100 100 100	25 7 26 27 21
Crimes of indecency Rape and attempted rape Indecent assault Lewd and indecent behaviour Other	4 2 4 6 3	9 28 16 9 3	5 21 9 5 1	<b>82</b> 49 72 80 94	100 100 100 100 100	36 42 36 35 20
Crimes of dishonesty Housebreaking Theft by opening a lockfast place Theft of a motor vehicle Shoplifting Other theft Fraud Other	10 12 9 22 7 10 13 12	1 1 2 1 * 2 1 4	* * * * * 1	<b>89</b> 87 88 76 93 88 85 83	100 100 100 100 100 100 100	16 8 17 18 15 14 21
Fire-raising, vandalism, etc Fire-raising Vandalism, etc	<b>9</b> 9 9	<b>3</b> 3 3	<u>-</u> 1 -	<b>88</b> 87 88	100 100 100	14 27 13
Other crimes Crimes against public justice Handling an offensive weapon Drugs Other	<b>8</b> 10 7 7 7	2 2 6 1 3	1 * 2 *	<b>89</b> 87 85 92 90	100 100 100 100 100	20 15 23 21 13
All offences	6	2	1	91	100	18
Miscellaneous offences Common assault Breach of the peace Drunkenness Breach of social work orders Other	7 9 8 4 * 5	<b>4</b> 7 3 1 - 3	1 2 1 - - 1	<b>88</b> 83 89 95 100 92	100 100 100 100 100 100	18 19 17 - - 17
Motor vehicle offences Dangerous and careless driving Drunk driving Speeding Unlawful use of vehicle Vehicle defect offences Other	4 4 1 1 9 10 5	1 2 2 * * *	1 * * * - *	<b>95</b> 93 97 99 91 90 93	100 100 100 100 100 100 100	16 22 15 3 21 -

<sup>1</sup> Excludes persons against whom proceedings are started but which are dropped before they reach court.

<sup>2</sup> Plea of not guilty accepted.

<sup>3</sup> Includes cases where proceedings are dropped after a person has been called to court eg if witnesses cannot be traced.

Persons with a charge prov	roved by	ed by type of court, 1997/98-2006/07	ourt, 199	7/98-200	2/0/9					Table 3
Type of court	1997/98	997/98 1998/99	1999/00	2000/01	2001/02	2002/03	2003/04	1999/00 2000/01 2001/02 2002/03 2003/04 2004/05	2005/06	2006/07
All court types¹	149,334	137,174	128,104	113,206	121,598	127,772	133,614	135,045	132,784	138,830
High court <sup>2,3</sup>	1,126	1,062	1,183	1,099	1,142	1,205	1,228	226	865	700
Sheriff solemn	3,057	3,039	3,048	3,191	3,172	3,464	3,726	3,892	4,213	4,854
Sheriff summary	79,093	75,323	71,865	66,852	73,072	81,371	81,317	82,153	80,260	84,975
District court 4	66,056	57,750	52,007	42,062	44,208	41,732	47,340	48,021	47,441	48,300

										Per cent
Type of court	1997/98	997/98 1998/99	1999/00	2000/01	1999/00 2000/01 2001/02 2002/03 2003/04 2004/05 2005/06	2002/03	2003/04	2004/05	2005/06	2006/07
All court types1	100	100	100	100	100	100	100	100	100	100
High court <sup>2,3</sup>	1	1	1	1	1	1	1	1	1	1
Sheriff solemn	2	2	2	က	က	က	က	က	က	က
Sheriff summary	53	22	26	29	09	64	19	19	09	19
District court 4	44	42	41	37	36	33	35	36	36	35
									Index: 19	Index: 1997/98=100

									HINGA. 13	1145A. 1337/30-100
Type of court	1997/98	1998/99	1999/00	2000/01		2001/02 2002/03	2003/04	2004/05	2005/06	2006/07
All court types¹	100	92	98	76	8	98	68	06	88	93
High court <sup>2,3</sup>	100	94	105	86	101	107	109	87	77	62
Sheriff solemn	100	66	100	104	104	113	122	127	138	159
Sheriff summary	100	92	91	82	95	103	103	104	101	107
District court 4	100	87	79	64	29	63	72	73	72	73

1 Includes court type unknown.

2 Includes cases remitted to the High court from the Sheriff court.

3 The figures for 2006/07, and to an extent earlier years, may be underestimates due to late recording of disposals. 4 Includes the stipendiary magistrates court in Glasgow.

Main Crime or Offence	1997/98	1998/99	1999/00	2000/01	2001/02	2002/03	2003/04	2004/05	2005/06	2006/07 1	% change 05/06-06/07	All offences proved, 06/07 <sup>1,2</sup>
All crimes and offences	149,334	137,174	128,104	113,206	121,598	127,772	133,614	135,045	132,784	138,830	5	187,837
All crimes	48,062	46,295	42,312	39,680	42,116	42,809	43,361	44,721	43,296	46,787	80	63,723
Non-sexual crimes of violence	2,039	2,000	2,003	1,976	2,092	2,381	2,596	2,425	2,439	2,364	ဗု	2,598
Homicide	104	92	105	100	103	66	131	143	107	104	ဗု	104
Serious assault and attempted murder	1,039	1,036	1,053	1,089	1,171	1,360	1,475	1,372	1,554	1,432	8۰ ،	1,496
Robbery	999	652	659	603	627	682	689	610	206	514	2 4	637
Otner	730	720	081	184	6.	240	30.1	300	717	3.14	73	30.
Crimes of indecency	1,329	1,280	190	633	614	295	999	808	852	841	-1	1,148
Rape and attempted rape	22	28	48	52	29	22	28	69	61	45	-26	53
Indecent assault	91	83	84	09	48	65	93	87	8	82	-5	143
Lewd and indecent behaviour	343	320	302	256	298	273	297	321	319	307	4	513
Other	840	819	356	265	201	169	218	332	388	407	5	439
Crimes of dishonesty	25,272	24,726	22,652	20,571	21,536	21,700	19,887	19,665	18,044	18,401	2	26,134
Housebreaking	3,174	3,071	2,860	2,676	2,672	2,752	2,508	2,373	2,074	2,024	-2	2,716
Theft by opening a lockfast place	1,940	1,770	1,614	1,504	1,478	1,448	1,288	1,194	951	911	4-	1,870
Theft of a motor vehicle	2,006	1,882	1,536	1,426	1,386	1,486	1,268	1,099	985	1,025	4	2,006
Shopliffina	7,313	7,559	7,753	7,345	8,366	8,826	8,123	8,427	8,162	8,527	4	9,919
Other theft	5,866	5,796	5,026	4,303	4,234	3,783	3,521	3,551	3,186	3,286	က	4,617
Fraud	1,992	1.920	1,595	1.448	1.479	1,459	1,444	1,355	1.245	1,178	-5	3,011
Other	2,981	2,728	2,268	1,869	1,921	1,946	1,735	1,666	1,441	1,450	, 1	1,995
oto moilotado saidida de a	1 871	7 501	2 070	3 942	4 054	4 242	4 759	F 024	7 998	5 429	o	6 084
Fire-raising, varidalism, etc	<b>, 67</b> 1	1,00 100	6,9	2,342	<b>,</b>	<b>4,4</b>	<b>,</b>	3,024 102	<b>4,336</b>	2,4,5 0,50	33	347
	711	7 466	2010	6000	9000	74-	109	76-1	1 006	220	S •	7900
Vandalism, etc	4,739	4,400	2,0,0	0,00,0	3,920	4,000	4,590	4,032	4,000	5,179	ю	400,0
Other crimes	14,551	13,698	12,888	12,558	13,823	13,954	15,453	16,798	16,963	19,752	16	26,862
Crimes against public justice	5,096	4,776	4,589	4,929	5,257	5,048	5,290	2,767	5,751	7,203	25	11,142
Handling an offensive weapon	2,173	2,033	2,118	2,340	2,633	2,771	2,875	3,447	3,499	3,534	1	4,096
Drugs	7,236	6,861	6,158	5,279	5,913	6,111	7,258	7,553	7,604	8,814	16	11,400
Other	46	78	23	10	20	24	30	31	109	201	84	224
All offences	101,272	90,879	85,792	73,526	79,482	84,963	90,253	90,324	89,488	92,043	3	124,114
Miscellaneous offences	45.816	39.241	34.189	33,262	34.661	37.007	39.631	42.809	44.285	47.030	9	56.934
Common assault	12,441	11,677	10,749	10,270	10,823	11,745	12,317	13,574	14,425	15,411	7	19,880
Breach of the peace	19,355	17,156	14,023	13,031	13,950	14,384	15,050	16,172	16,901	18,082	7	26,554
Drunkenness	937	626	454	430	374	370	418	311	293	261	-11	382
Breach of social work orders	3,765	4,217	4,684	4,611	4,509	4,945	5,095	5,317	4,609	4,847	5	•
Other	9,318	5,565	4,279	4,920	5,005	5,563	6,751	7,435	8,057	8,429	5	10,118
Motor vehicle offences	55,456	51,638	51,603	40,264	44,821	47,956	50,622	47,515	45,203	45,013	0	67,180
Dangerous and careless driving	4,577	3,764	3,431	2,561	3,319	3,628	4,118	3,810	3,621	3,772	4	5,076
Drunk driving	8,173	7,290	7,366	6,265	6,538	9,508	8,158	8,001	7,970	8,053	1	8,984
Speeding	12,220	12,971	15,293	9,427	9,988	9,832	12,700	13,546	12,273	13,425	6	13,773
Unlawful use of vehicle	20,052	18,662	16,950	15,987	18,553	19,192	19,563	16,696	14,711	13,430	6-	28,885
Vehicle defect offences	3,198	2,470	2,075	1,302	1,252	1,510	1,859	1,791	1,653	1,708	m l	3,090
Other	95.7.	2 A X 3	222									

1 Figures for some categories dealt with by the High Court - including homicide, rape and major drug cases - may be underestimated slightly due to late recording of disposals - see Annexe note B2. Whether or not the main crime/offence involved. Breaches are not counted as individual offences.

3. Increase in 2006/07 largely due to the introduction of the Emergency Workers (Scotland) Act 2005

Persons with a charge proved by main crime/offence, 1997/08-2006/07 Index: 1997/98=100

All crimes and offences  All crimes and offences  All crimes  All crimes and offences  Non-sexual crimes of violence  Homicide  Serious assault and attempted murder  Robbery  Ctimes of indecency  Rape and attempted rape  Indecent assault  Lewd and indecent behaviour  Ctimes of dishonesty  Housebreaking		9 9 8 8 8 9 9 9 9 9 9 9 9 9 9 9 9 9 9 9	98	76	81	86	89	90	89	93
iolence mpted murder e	<b>8 8 9</b> 00000 <b>9</b> 00000 <b>9</b> 0000	<b>88 88 99 99</b> 99 99 99 99 99 99 99 99 99 99 99	98 88 86 88 86	76 83	<u>8</u>	98 8	s o	06 63	68 6	93
al crimes of violence ssault and attempted murder indecency attempted rape assault indecent behaviour dishonesty	<b>0. 0.</b> 0.0 0.0 0.0 0.0 0.0 0.0 0.0 0.0 0.0	<b>8 8</b> 8 0 0 8 8 0 0 0 0 0 0 0 0 0 0 0 0 0	88 86	83		0	6	93	0	97
unuder.	<b>0</b> 0 0 0 0 0 0 0 0 0 0 0 0 0 0 0 0 0 0	98 88 89 89 89 89 89 89 89 89 89 89 89 8	86		88	00			20	
tempted murder ape	00000 <b>0</b> 00000 <b>0</b> 00000	88 0 8 8 8 9 5 1 6 8 8 8 8 9 8 9 8 9 8 9 8 9 8 9 8 9		97	103	117	127	119	120	116
tempted murder ape	0000 <b>0</b> 00000 <b>0</b> 00000	100 98 96 105 105 100	101	96	66	92	126	138	103	100
ape	0 0 <b>0</b> 0 0 0 0 0 0 0 0 0 0 0 0 0 0 0 0	98 9 <b>6</b> 105 91	101	105	113	131	142	132	150	138
ape	8 <b>00</b> 00 00 00 00 00 00 00 00 00 00 00 00	96 105 91	66	91	94	102	103	92	92	77
ape	<b>00</b> 00 00 00 00 00 00 00 00 00 00 00 00	<b>96</b> 105 91	81	80	83	104	131	130	118	137
ape	00000000000000000000000000000000000000	105 91 93	59	48	46	42	20	61	64	63
naviour	000 <b>0</b> 000 8	91	87	92	122	100	105	125	111	82
naviour	00 <b>0</b> 00 00 00 00 00 00 00 00 00 00 00 00 0	ő	92	99	53	71	102	96	92	06
	0 <b>0</b> 0 0 0 0 0	9	88	75	87	80	87	94	93	06
	<b>8</b> 8 8 8 8	86	42	32	24	20	56	40	46	48
	8888	86	06	8	85	98	62	78	7	73
	9 9 8	26	06	84	84	87	79	75	65	64
Theft by opening a lockfast place 10	00 0	91	83	78	92	75	99	62	49	47
notor vehicle	ç	94	77	71	69	74	63	22	49	51
	3	103	106	100	114	121	111	115	112	117
	001	66	86	73	72	64	09	61	54	26
Fraud 10	001	96	80	73	74	73	72	89	63	29
Other 10	100	95	92	63	64	65	28	99	48	49
Fire-raising, vandalism, etc 10	00	96	82	81	83	86	86	103	103	111
	001	112	91	26	112	131	151	171	171	223
Vandalism, etc 10	100	94	81	81	82	85	96	102	101	109
Other crimes 10	100	96	68	86	95	96	106	115	117	136
Crimes against public justice 10	100	94	06	26	103	66	104	113	113	141
Handling an offensive weapon	100	94	26	108	121	128	132	159	161	163
	100	92	82	73	82	84	100	104	105	122
	100	61	20	22	43	25	92	29	237	437
All offences 10	100	06	82	73	78	84	88	88	88	91
Miscellaneous offences 10	00	98	75	73	92	8	87	93	46	103
	100	94	98	83	87	94	66	109	116	124
beace	00	89	72	29	72	74	78	84	87	93
	100	29	48	46	40	36	45	33	31	78
of social work orders	00 8	112	124	122	120	131	135	141	122	129
Other	001	09	46	53	54	09	7.5	80	98	06
	100	93	93	73	81	98	94	98	82	81
nd careless driving	100	82	75	26	73	19	06	83	19	82
ing	001	88	06	77	80	116	100	86	86	66
	00	106	125	77	85	80	104	111	100	110
	8 8	1 1 1	85	80	60	90	80 E	င္လ ပ	73	67
e derect orrences	9 9	- 20	62	4 0	33	747	ည္က ပို	3 2	25	53
Other	90	06	90	69	1.7	69	28	51	69	64

1 Figures for some categories dealt with by the High Court - including homicide, rape and major drug cases - may be underestimated slightly due to late recording of disposals at SPSA - see Annexe note B2.

Numbers of persons with a charge proved<sup>1</sup> per 1,000 population by sex and age, 1997/98-2006/07

Table 5

Type of acc	used	1997/98	1998/99	1999/00	2000/01	2001/02	2002/03	2003/04	2004/05	2005/06	2006/07
All persons <sup>2</sup>	Total <sup>3</sup>	36	33	31	28	30	31	33	33	32	33
	Under 16 <sup>4</sup>	0.3	0.2	0.2	0.1	0.2	0.3	0.2	0.3	0.3	0.3
	16	42	42	33	25	28	32	30	32	38	39
	17	110	100	92	80	79	82	83	84	86	97
	18	141	130	117	109	114	110	108	104	106	113
	19	140	122	113	102	110	114	109	103	100	105
	20	122	120	106	96	107	110	106	96	93	98
	21-25	96	91	87	80	87	92	92	89	83	85
	26-30	68	63	60	55	61	64	70	72	69	70
	31-40	41	38	36	33	35	38	41	43	43	45
	Over 40 <sup>5</sup>	13	11	11	9	10	11	12	13	13	13
Males	Total <sup>3</sup>	64	59	55	48	52	54	54	56	55	58
	Under 16 <sup>4</sup>	0.5	0.4	0.3	0.2	0.3	0.5	0.4	0.4	0.5	0.5
	16	74	75	60	44	51	57	56	56	67	68
	17	196	177	163	141	139	144	152	146	148	167
	18	250	228	205	193	203	193	199	182	185	194
	19	254	218	200	180	195	203	197	182	177	182
	20	216	216	185	169	191	194	187	167	164	171
	21-25	168	159	154	140	152	157	158	148	140	144
	26-30	117	110	106	96	107	111	114	121	115	116
	31-40	70	67	64	56	61	64	65	73	73	76
	Over 40 <sup>5</sup>	23	21	20	16	18	19	20	22	22	23
Females	Total <sup>3</sup>	10	9	8	8	8	9	10	10	10	10
	Under 16⁴	0.06	0.01	0.02	0.04	0.02	0.02	0.07	0.07	0.03	0.05
	16	7	8	6	5	5	6	5	7	8	7
	17	22	21	19	16	17	17	17	17	21	22
	18	28	29	26	24	22	23	21	23	24	27
	19	28	25	26	23	26	24	25	23	21	25
	20	27	26	26	23	22	27	25	25	21	23
	21-25	25	24	23	22	23	27	28	28	25	25
	26-30	20	17	16	16	18	20	24	24	24	23
	31-40	13	11	10	10	11	13	16	16	15	15
	Over 40 <sup>5</sup>	4	3	3	3	3	4	4	4	4	4

<sup>1</sup> Number of occasions when a person had a charge proved.

<sup>2</sup> Includes sex not known; excludes companies.3 Includes age not known; uses mid-year population estimate for those aged 8-70.

<sup>4</sup> Uses mid-year population estimate for those aged 8-15.

<sup>5</sup> Uses mid-year population estimate for those aged 41-70.

Males with a charge proved by main crime/offence and age, 2006/07

Table 6(a)

			(	(Number)			(P	er cent)
Main crime or offence	Under 21	21-30	Over 30	Total <sup>1</sup>	Under 21	21-30	Over 30	Total <sup>1</sup>
All crimes and offences	26,912	42,052	48,315	117,282	100	100	100	100
All crimes	10,980	15,719	12,735	39,434	41	37	26	34
Non-sexual crimes of violence	719	805	542	2,066		2	1	2
Homicide	26	42	28	96		*	*	*
Serious assault and attempted murder	492	501	339	1,332		1	1	1
Robbery	170	197	87	454	-	*	*	*
Other	31	65	88	184	*	*	*	*
Crimes of indecency	131	117	279	527	*	*	1	*
Rape and attempted rape	7	13	24	44		*	*	*
Indecent assault	12	19	50	81		*	*	*
Lewd and indecent behaviour	63	56	175	294		*	*	*
Other	49	29	30	108			-	
Crimes of dishonesty	3,163	6,451	4,984	14,598		15	10	12
Housebreaking	582	826	545	1,953	_	2	1	2
Theft by opening a lockfast place	256	386	183	825	-	1	*	1
Theft of a motor vehicle	598 747	295 2,999	96 2,489	989 6,235		1 7		1
Shoplifting Other theft	642	1,143	862	2.647	2	3	5 2	5 2
Fraud	91	298	385	774		3 1	1	1
Other	247	504	424	1,175		1	1	1
Fire-raising, vandalism, etc	2,372	1,590	936	4,898	9	4	2	4
Fire-raising	123	46	47	216		*	*	*
Vandalism, etc	2,249	1,544	889	4,682	8	4	2	4
Other crimes	4,595	6,756	5,994	17,345	17	16	12	15
Crimes against public justice	1,902	2,119	2,243	6,264		5	5	5
Handling an offensive weapon	1,289	1,175	880	3,344		3	2	3
Drugs	1,364	3,415	2,796	7,575	5	8	6	6
Other	40	47	75	162	*	*	*	*
All offences	15,932	26,333	35,580	77,848	59	63	74	66
Miscellaneous offences	10,606	13,588	15,001	39,195	39	32	31	33
Common assault	3,541	4,426	4,884	12,851		11	10	11
Breach of the peace	3,817	5,331	6,687	15,835		13	14	14
Drunkenness	20	62	151	233		*	*	*
Breach of social work orders	1,369	1,780	1,000	4,149	-	4	2	4
Other	1,859	1,989	2,279	6,127	7	5	5	5
Motor vehicle offences	5,326	12,745	20,579	38,653		30	43	33
Dangerous and careless driving	873	1,045	1,367	3,285		2	3	3
Drunk driving	979	2,166	3,819	6,965		5	8	6
Speeding	647	3,136	7,527	11,312		7	16	10
Unlawful use of vehicle	2,173	4,754	4,769	11,696		11	10	10
Vehicle defect offences	204	411	822	1,437	1 2	1	2 5	1 3
Other	450	1,233	2,275	3,958	l <sup>2</sup>	3	5	3

<sup>1</sup> Includes age not known.

Females with a charge proved by main crime/offence and age, 2006/07

Table 6(b)

				Number				Per cent
Main crime or offence	Under 21	21-30	Over 30	Total <sup>1</sup>	Under 21	21-30	Over 30	Total <sup>1</sup>
All crimes and offences	3,418	7,738	10,085	21,243	100	100	100	100
All crimes	1,284	3,194	2,866	7,344	38	41	28	35
Non-sexual crimes of violence Homicide	<b>69</b> 2	<b>112</b>	<b>117</b> 5	<b>298</b> 8	2	1	1	1
Serious assault and attempted murder Robbery Other	38 19 10	27 28 56	35 13 64	100 60 130	1 1 *	* * 1	* * 1	* * 1
Crimes of indecency Rape and attempted rape	13	<b>219</b>	82	<b>314</b>	*	3	1	1
Indecent assault Lewd and indecent behaviour	- 2	- 7	1 4	1 13	*	*	*	*
Other	11	211	77	299	*	3	1	1
Crimes of dishonesty Housebreaking	<b>574</b> 21 22	<b>1,712</b> 35 40	<b>1,509</b> 15 24	<b>3,795</b> 71 86	<b>17</b> 1 1	<b>22</b> * 1	15 * *	18
Theft by opening a lockfast place Theft of a motor vehicle Shoplifting	20 318	11 1,089	5 885	36 2,292	1 1 9	1 * 14	* 9	* 11
Other theft Fraud	128 41	278 146	233 209	639 396	4	4	2 2	3 2
Other	24	113	138	275	1	1	1	1
Fire-raising, vandalism, etc Fire-raising	<b>190</b> 7	<b>150</b> 5	<b>191</b> 22	<b>531</b> 34	6 *	2	2	2
Vandalism, etc	183	145	169	497	5	2	2	2
Other crimes Crimes against public justice	<b>438</b> 273	<b>1,001</b> 350	<b>967</b> 316	<b>2,406</b> 939	<b>13</b> 8	<b>13</b> 5	<b>10</b> 3	11 4
Handling an offensive weapon Drugs Other	46 113 6	76 561 14	68 564 19	190 1,238 39	1 3 *	1 7 *	1 6 *	1 6 *
All offences	2,134	4,544	7,219	13,899	62	59	72	65
Miscellaneous offences Common assault Breach of the peace Drunkenness	<b>1,665</b> 777 479 1	<b>2,538</b> 782 677 12	<b>3,529</b> 1,001 1,090 15	<b>7,734</b> 2,560 2,246 28	<b>49</b> 23 14 *	<b>33</b> 10 9 *	<b>35</b> 10 11 *	<b>36</b> 12 11 *
Breach of social work orders Other	156 252	358 709	184 1,239	698 2,202	5 7	5 9	2 12	3 10
Motor vehicle offences  Dangerous and careless driving  Drunk driving  Speeding  Unlawful use of vehicle  Vehicle defect offences  Other	469 73 115 82 147 12 40	2,006 123 272 621 718 48 224	3,690 290 701 1,404 856 61 378	6,165 486 1,088 2,107 1,721 121 642	14 2 3 2 4 *	26 2 4 8 9 1 3	37 3 7 14 8 1 4	29 2 5 10 8 1 3

<sup>1</sup> Includes age not known.

Persons with a charge proved by main penalty, 1997/98-2006/07

Table 7

Number

Main penalty	1997/98	1998/99	1999/00	2000/01	2001/02	2002/03	2003/04	2004/05	2005/06	2006/07	% change 05/06-06/07
Total <sup>6</sup>	149,334	137,174	128,104	113,206	121,598	127,772	133,614	135,045	132,784	138,830	5
Custody	16,299	16,027	15,895	15,656	16,499	17,326	16,584	16,717	16,670	18,157	6
Prison	11,754	11,456	11,519	11,390	12,418	13,560	13,153	13,499	13,247	14,382	6
Young offenders institution	4,521	4,547	4,363	4,253	4,067	3,741	3,406	3,198	3,399	3,752	10
Other custody	24	24	13	13	14	25	25	20	24	23	4
Community sentence <sup>5</sup>	12,515	12,921	12,366	12,488	13,800	15,942	15,565	17,013	17,314	17,376	0
Probation	6,817	7,464	7,258	7,344	8,496	9,438	8,902	9,437	9,418	9,209	-5
Community service order	5,605	5,254	4,776	4,744	4,726	5,279	4,881	5,432	5,669	5,787	7
Supervised attendance order <sup>8</sup>	93	78	26	64	28	54	38	43	111	122	10
Restriction of liberty order	'	125	230	189	193	743	1,048	1,313	1,273	1,309	ო
Drug treatment & testing order	'	•	2	147	327	428	969	788	831	926	11
Financial penalty	104,399	93,165	85,949	72,191	77,805	80,319	86,586	85,496	82,625	85,119	ო
Fine	103,091	91,904	84,778	71,104	76,641	78,957	84,797	83,782	81,147	83,737	ო
Compensation order	1,308	1,261	1,171	1,087	1,164	1,362	1,789	1,714	1,478	1,382	9
Other sentence <sup>6</sup>	16,121	15,061	13,894	12,871	13,494	14,185	14,879	15,819	16,175	18,178	12
Insanity, hospital, guardianship order	160	130	136	128	104	105	132	92	113	76	-33
Admonition	14,707	13,841	12,647	11,649	12,176	12,829	13,445	14,279	14,607	16,354	12
Absolute discharge <sup>9</sup>	1,046	914	991	978	1,055	1,020	1,102	1,211	1,190	1,436	21
Remit to children's hearing	208	176	120	116	159	230	196	221	260	311	20
Average amount of penalty 1											
Custody (days) <sup>4</sup>	230	224	230	229	228	236	239	223	215	201	
Community service order (hours)	151	151	152	152	152	153	152	148	148	147	
Fine $^{2,7}(\mathcal{E})$	164	167	172	177	188	206	208	215	210	211	
Compensation order $^{3,7}(\mathfrak{E})$	246	252	250	264	234	219	209	242	282	335	
1 Evolution and todated impatched and today	Evolution company finds		A As main or secondary walth	vilouou vacba	A Eigenroe for	Figures for 2005/06 and	4,102 20/3000	2006/07 may be underestimates		Dorophago	

1 Excludes indeterminate/not known sentences. 2. Excludes company fines. 3. As main or secondary penalty. 4. Figures for 2005/06 and 2006/07 may be underestimates. Percentage 5. Includes a small number of Community Reparation Orders and Anti Social Behaviour Orders 6. Includes a small number of community Reparation Orders and Anti Social Behaviour Orders 6. Of first instance 9. Includes a small number of court cautions and dog-related disposals 7. excludes a small number of court cautions and dog-related disposals

Main penalty	1997/98	1998/99	1999/00	2000/01	2001/02	2002/03	2003/04	2004/05	2005/06	2006/07
Total	100	100	100	100	100	100	100	100	100	100
Custody	11	12	12	14	41	14	12	12	13	13
Prison	00	00	0	10	10	11	10	10	10	10
Young offenders institution	က	ო	ო	4	ო	ო	ო	2	ო	က
Other custody	*	*	*	*	*	*	*	*	*	*
Community sentence	00	6	10	11	11	12	12	13	13	13
Probation	5	5	9	9	^	7	_	_	^	7
Community service order	4	4	4	4	4	4	4	4	4	4
Supervised attendance order	*	*	*	*	*	*	*	*	*	*
Restriction of liberty order	•	*	*	*	*	1	1	1	1	1
Drug treatment & testing order	٠	•	•	•	•	,	•	•	*	*
Financial penalty	20	89	29	64	64	63	65	63	62	19
Fine	69	29	99	63	63	62	63	62	19	09
Compensation order	1	1	1	1	1	1	1	1	1	1
Other sentence	11	11	11	11	11	11	11	12	12	13
Insanity, hospital, guardianship order	*	*	*	*	*	*	*	*	*	*
Caution or admonition	10	10	10	10	10	10	10	11	11	12
Absolute discharge	1	1	1	1	1	1	1	1	1	-
Remit to children's hearing	*	*	*	*	*	*	*	*	*	*

Main crime or offence         Prison           All crimes and offences         14,382           All crimes         8,941           Non-sexual crimes of violence         839           Homicide         71           Serious assault and attempted murder         74           Robbery         626           Other         62				- In III I	-iadne	-IDLISH	gnia	-	-			IISallity,				
10 tolence murder							*****								,	
foliolence murder		ě		ıty.		uo!	treatment	ıty	Social		Compen-	guardian-		A.L 1.4	to	
iolence mpted murder	۲ <u>۰</u>	custody	Probation	service	attendance order 2	or liberty order	& testing order	reparation	penaviour	Fine	sation	snip, hospital order	Admoni- tion	Absolute	children's hearing	Total 1
8, all crimes of violence seault and attempted murder	3,752	23	9,209	5,787	122	1,309	926	17	9	83,737	1,382	92	16,354	1,436	311	138,830
nurder	2,153	70	4,848	2,841	35	693	807	6	ო	18,069	896	42	7,017	135	206	46,787
ssault and attempted murder	396	80	332	326	2	43	7	•	,	217	27	10	133	9	48	2,364
ssault and attempted murder	26		-	-		٠			•	ო	•	٠	2	•	•	104
	264	9	186	278	,	30	2	ı	•	137	26	6	8	5	7	1,432
	86	7	29	31		7	2	1	•	20	-	-	20	•	7	514
	80	,	78	16	2	9	ဂ	1	,	22	1	•	77	-	4	314
Crimes of indecency 172	15	ო	202	29		4	•	•	•	188	-	2	222	7	-	841
Rape and attempted rape 39	8	2	,	,	,	-	,	٠	•	,	,	•	•	•	,	45
Indecent assault 23	-	-	32	4	,	,	•	•	,	12	-	•	80	,	•	82
Lewd and indecent behaviour	9	•	118	1	,	ო	,	,	•	52	•	2	25	2	_	307
Other 23	5	•	52	41	,		1	1	•	124	1	•	189	•	•	407
Crimes of dishonestv 4.503	732	9	2.029	953	4	237	634	•	i	6.100	265	F	2.797	54	99	18.401
	184	-	298	129	က	39	80	,	•	254	27	-	155	-	41	2.024
g a lockfast place	61		121	65	2	19	40		•	196	21	-	101	2	2	911
	124	က	174	92	-	4	10	•	•	292	6	•	123	7	13	1,025
2	173		914	162	9	45	358	1	•	3,141	45	9	1,591	23	10	8,527
	121	2	331	222	2	22	86	,	•	1,155	112	က	478	15	10	3,286
Fraud 182	19	,	8	149	,	7	7	,	,	553	33	1	154	8	8	1,178
Other 341	90	1	127	134		20	37	•		209	18	•	195	80	£	1,450
Fire-raising, vandalism etc 309	167	-	494	260	80	82	4	80		2.714	699	က	654	17	36	5,429
	23	-	48	35	-	13	1	1	,	42	80	2	19	8	12	250
Vandalism etc 265	144	•	446	225	7	72	4	8	,	2,672	661	_	635	15	24	5,179
Other crimes 3,118	843	7	1,791	1,273	7	324	162	-	က	8,850	9	16	3,211	26	85	19,752
st public justice	482	7	882	310	2	166	43	-	က	2,208	9		1,763	16	29	7,203
	289	,	409	569	,	93	17	,	,	1,016	•	4	345	20	17	3,534
1,063	69	•	474	374	9	28	101	,	•	5,571	•	-	1,086	20	_	8,814
Other 62	13	•	26	20		7	-			22	•	•	17		٠	201
All offences 5,441	1,599	က	4,361	2,946	87	616	119	80	က	65,668	414	34	9,337	1,301	105	92,043
Miscellaneous offences 4,332	1,473	က	3,816	2,231	69	535	107	80	ဗ	24,674	394	34	8,021	1,242	46	47,030
	22.5	ဂ	1,733	1,197	13	232	18	4	•	7,105	249	=======================================	2,572	101	46	15,411
Breach of the peace 1,531	313	•	1,237	424	33	137	23	4	9	10,363	33	17	3,846	77	4	18,082
			7		ı		1			191	•	i	28	-	•	261
of social work orders	546		650	519	7	142	64	ı		381	7	-	422	1,037	1	4,847
Other 181	37		189	91	5	24	5			6,634	105	S	1,123	26	10	8,429
_	126	1	545	715	28	8	12		i	40,994	20	•	1,316	69	∞	45,013
id careless driving	34	•	62	66	2	13	-	•	•	3,275	3	•	120	80	3	3,772
Drunk driving 207	17	•	234	220	2	18	5	•	•	7,289	•	•	52	10	5	8,053
										13,387	•	•	33	2	•	13,425
Unlawful use of vehicle 762	74	,	228	392	18	49	6	1		10,956	14	•	868	27	က	13,430
e defect offences					~			1		1,626	-	•	79	-		1,708
Other 8	-		4	4	7	-	1			4,461	7	•	134	80	•	4,625

/07	
2006/07	
senalty,	
main p	
nce and	
me/offe	
nain cri	
d by n	
prove	
charge	
with a	
Persons	

					000				6	
	ı	Community		:			Community			
Main crime or offence	Custody	sentence	Monetary	Other	Total	Custody	sentence	Monetary	Other	Total
All crimes and offences	13	13	19	13	100	100	100	100	100	100
All crimes	24	20	41	16	100	19	53	22	41	34
Non-sexual crimes of violence	53	30	10	7	100	7	4	*	1	7
Homicide	93	7	ო	7	100	1	*	*	*	*
Serious assault and attempted murder	20	35	11	4	100	4	က	*	*	1
Robbery	20	21	4	2	100	7	-	*	*	*
Other	22	33	18	56	100	*	-	*	*	*
Crimes of indecency	23	28	22	27	100	1	1	*	1	1
Rape and attempted rape	86	7	*	*	100	*	*		•	*
Indecent assault	30	4	16	10	100	*	*	*	*	*
Lewd and indecent behaviour	30	43	17	10	100	1	-	*	*	*
Other	^	16	30	46	100	*	*	*	-	*
Crimes of dishonesty	28	21	35	16	100	53	22	_	16	13
Housebreaking	51	27	14	<b>∞</b>	100	9	က	*	1	1
Theft by opening a lockfast place	37	27	24	12	100	7	-	*	1	1
Theft of a motor vehicle	56	31	29	13	100	1	7	*	1	1
Shoplifting	56	18	37	19	100	12	6	4	6	9
Other theft	24	22	39	15	100	4	4	۲.	m ·	7
Fraud Other	77	20 62	36	4 5	100	- 0	- 0			
Fire raising years of the raising and the rais	i	1 4	9	5 5	100	٠,	1 4			
Fire raising, Validalistii etc	. rc	9 9	20 02	5 5	9 9	o *	7	<b>t</b> *	t *	t *
Vandalism of	7	, c	07	± ;	9 9	·		•	•	•
Validalishi etc	° 5	5 6	, <del>,</del>	2 (	2 5	٦ ;	1 7	+ 5	t	† ;
Other crimes	9 7	0 0		2 6	90,	7 °	7	9 9	2 5	4 r
Crimes against public justice	7 7	20	37	9 7	200	<b>5</b> (	× ×	י ני	92	o o
Handling an offensive weapon	30	37	50	11	001	۰ ۵	۰ ۵	- 1	7 (	, C.
Drugs Other	37	11	93	ر ان	100	* 0	* 0	*	* 0	* 0
	5	i '	ii	, ,	9 6	Ş	ţ	í	í	ç
All опепсеs	<b>x</b> o	ח	7	17	100	39	4/	8/	66	9
Miscellaneous offences	12	41	53	20	100	32	39	29	25	34
Common assault	14	21	48	18	100	12	18	6	15	11
Breach of the peace	10	10	22	77	100	10	11	12	22	13
Drunkenness	7	က	73	23	100	*	*	*	*	*
Breach of social work orders	33	29	∞	30	100	6	80	*	∞	က
Other	က	4	80	14	100	1	7	80	9	9
Motor vehicle offences	က	ო	91	က	100	7	80	48	∞	32
Dangerous and careless driving	4	5	87	က	100	1	1	4	1	က
Drunk driving	က	9	91	1	100	1	က	6	*	9
Speeding	*	*	100	•	100	•	•	16	*	10
Unlawful use of vehicle	9	2	82	7	100	2	4	13	2	10
Vehicle defect offences	*	•	92	2	100		*	7	*	1
			)	,	)					•

Percentage of persons with a char	charge proved	receiving		l sentenc	custodial sentences by main crime/offence,	in crime/		1997/98-2006/07	20/900	Table 9
Main crime or offence	1997/98	1998/99	1999/00	2000/01	2001/02	2002/03	2003/04	2004/05	2002/06	2006/07
All crimes and offences	11	12	12	14	14	14	12	12	13	13
All crimes	22	23	25	25	26	56	24	23	24	24
Non-sexual crimes of violence Homicide	<b>53</b> 86	<b>53</b>	<b>56</b> 84	<b>56</b> 89	<b>57</b> 83	<b>5</b> <b>6</b> <b>9</b> 3	<b>52</b> 94	<b>51</b> 92	<b>4</b> 90	<b>23</b>
Serious assault and attempted murder	47	48	50	50	52	51	48	50	46	20
Nobber y Other	18	50 20	16	17	13	22	18	17	22 22	22
<b>Crimes of indecency</b> Rape and attempted rape	<b>20</b> 88	<b>20</b> 88	<b>29</b> 85	<b>32</b> 88	<b>36</b> 85	<b>35</b> 95	<b>8</b> 8	<b>27</b> 94	<b>27</b> 90	<b>23</b> 98
Indecent assault Lewd and indecent behaviour	25 43	30 46 4	44 90°	37 04 04	4 & 4 4 & 6	7 7 8 8 7 7 8 7 8	39 37	30 7 7 7 7	35 35	30 30
Crimes of dishonestv	96	<sup>+</sup> 22	<b>5</b>	30	. <b>.</b>	2 %	- 62	20	~ ~	× %
Housebreaking	46	47	51	53	51	49	48	47	45	51
Theft by opening a lockfast place Theft of a motor vehicle	33 31	35 29	37 31	38 78	39 25	2 4 29	37 23	8 8 8 8	23 23	37 26
Shoplifting Other theft	21	22 25	26 25	27	28 28 28	28 27	5 2 2 3 8	28 26	28 20 20 20 20 20	26 24
Francisco	270	75 73 73	12 26 26	10 25 25	119 119 119	. <del></del>	10 26 26	21 1 4 5	13 25	17
Fire-raising, vandalism, etc Fire-raising Vandalism etc	35	<b>7</b> 26	<b>7</b> 42	30	<b>8</b> 8 6	35 7	31 8	<b>0</b> 4 0	<b>9</b> 35	<b>9</b> 27 8
Other crimes	91	12	۲ و	19	, 19	, 19	71	71	6	20
Crimes against public justice	15	16	177	19	19	20 %	19	19	23	24
Drugs Other	121	2 <del>7                                   </del>	15 61 61	30	1	9 4 6 9 6 9 6	4 6	1	2 1 4 2 4 4 5	373
All offences	9	9	9	80		_	_	· <b>^</b>	_	<b>8</b>
Miscellaneous offences Common assault	<b>10</b> 12	<b>1</b> 2 7 1 2 1 1	<b>1</b> 2 <b>2</b> 2 <b>1</b>	<b>13</b>	<b>13</b> 8 6	<b>13</b> 8 6	<b>7</b> 2 2 0	<b>7</b> 50	<b>7</b> 5	<b>5</b> 4 5
breach of the peace Drunkenness	\ რ	, ,	~ ~	∞ <i>c</i> ⁄	D 1-	9 ~	დ ო	თ ო	5 6	2 2
Breach of social work orders Other	38	38	37	39 1	36 2	35 3	32	32 3	35	ဗ္ဗ ဧ
Motor vehicle offences	7	7	7	က၊	m ·	က	w.	m ·	m ·	ω ·
Dangerous and careless driving Drunk driving	n 0	w 0	4 0	o 0	4 0	စ က	4 0	4 W	4 0	4 ω
Speeding Speeding	14	' 4	۱ (	۱ ۱	14	۱ (	יע	۱ 4	١ (	۱ (
Uniawiul use of vernicle Vehicle defect offences	ი *	י מ	o *	*	ימ	O *	o *	<b>○</b> *	0 *	o *
Other	1	•	•	1	1	•	1	1	'	•
									l	

Persons receiving a custodial sentence by main crime/offence and	iai senter	nce by mail	Crime/off	_	ength ot sentence,	tence, z	70/9007							lable 10
		<u>.</u>	Over 3	Over 6	Over 2 years to	4 years		Indotorminato	Average length of	<u>-</u>	(Percentages)  Over 3 O	rtages) Over 6	Over 2 years to	4 years and over
Main crime or offence	Total 1	3 months	6 months	2 years	4 years	over	r Life	Detention	(days) <sup>2</sup>	3 months	6 months	to 2 years	4 years	life etc
All crimes and offences	18,134	10,046	4,640	2,437	592	364	51	8	201	55	26	13	æ	2
All crimes	11,094	5,583	2,809	1,750	550	348	51	ო	253	20	25	16	5	4
Non-sexual crimes of violence	1,235	62	116	573	247	184	20	ო	805	2	6	46	20	19
Homicide	97	' !	' ;	9	12	58	48	က	1739	•		9	12	81
Serious assault and attempted murder	712	17	20	375	156	107		'	788	1 19	ω;	53	22	15
Kobbery	929 20 20	50 20 20 20	9 + -	168 24	_ ∞	74 ~		- ' '	763	<b>~</b> 60	4 7	47 34	2 5	2 5
	7	3 6		1 11		- 2	•	_	- 6	67	2 '	5 8	- (	2 8
Crimes of indecency	187	9 '	י סי	90 4	°2 ^	<u>.</u>	- '	• •	1100	44	4	30	19	33
habe and attempted tabe	24 2	7	4	- 2	- 4	5 ~		_	718	۰ 00	. 11	20	17	t 00
Lewd and indecent behaviour	60 0	15	ო •	33	9 10	22	_	'	902	16	ຸຕ	35	50	25
Other	87	ກ	_	,	ဂ	٥		'	744	32	4	25	18	21
Crimes of dishonesty	5,235	2,857	1,838	465	09	15		•	133	22	35	6	1	*
Housebreaking	1,022	337	428	220	33	4,		'	212	33	42	22	m ·	*
Theft by opening a lockfast place	338 265	168	136 86		N 6			-	133	50	9 60	ο (	- 1	* *
Shootiffing	202	1 443	734	- œ	40	- '		' '	550	93 92	3.27	7 0	*	: 1
Other theft	801	413	323	20 00	1 0		,	_	118	25	S 4	۷ ۲	1	
Fraud	201	88	54	40	12	9			268	4	27	50	. 6	ო
Other	391	262	77	46	က	က		'	136	29	20	12	1	1
Fire-raising, vandalism etc.	476	326	73	63	10	4		'	158	89	15	13	8	1
Fire-raising Vandalism etc	67 409	312	10 63	e e	∞ ~	4 '		' '	482 105	18	15 15	49 7	12	9 '
Constitution of the consti	3 961	2 312	774	593	1 86	84		•	200	. 4	2 %	, ţ	v	·
Crimes against public justice	1,720	1,486	182	84	2 '	<b>2</b> 4	. ,	· ·	<b>7</b> 4	86	7 7	<b>5</b> m	י מ	<b>v</b> *
Handling an offensive weapon	1,044	467	380	188	6	'	,	'	160	45	36	18	1	1
Drugs	1,122	330	182 <b>3</b>	342 <b>73</b>	186	4 7 8		'	492	29	16	31	17	,
Other	C/ -	67	000	71	າ ;	- :		'	77	39	04	10	4	
All offences	7,040	4,463	1,831	687	42	92		•	120	63	56	10	1	*
Miscellaneous offences	5,805	4,015	1,333	404 404	36	<b>9</b>		•	113	69	<b>5</b> 3	<b>~</b> (	۲,	* 1
Common assault Breach of the peace	2, 126 1 844	1,115	235	238	<u>o</u> (c	o ←		' '	144 83	25.8	3,4 4,0	12	۰*	* *
Drunkenness	4	4	} '	; '	, '			•	388	100	2 '	) '	٠	
Breach of social work orders	1,613	1,236	313	61	2	•		'	68	12	19	4	*	1
Other	218	120	29	23	10	9	,	'	228	22	27	11	2	က
Motor vehicle offences	1,235	448	498	283	9	٠		•	157	36	40	23	*	•
Dangerous and careless driving	166	51	62	49	4	•		•	213	31	37	30	7	
Drunk driving	224	128	82	1				'	105	22	38	S	ı	
Speeding Thiswful use of vehicle	- 938	263	348	223	' 6			' '	٠ ٢	· 18	. 6	- 20	. *	
Vehicle defect offences	) '	)	2 '	} '	. '	٠		•	_ '	ŝ '	; '	, '	٠	
Other	6	9	က	•	,	٠		•	86					
The state of the second contract of contract of the second contract	and or other	oi dipagal cont												

Includes a small number of cases where sentence length is unknown
 Excludes life sentences and indeterminate detention.
 Average sentence length figures for some categories may be underestimated slightly due to late recording of some High Court disposals on SCRO.

Persons with a charge proved by main penalty, sex and age, 2006/07

Persons with a charge proved by main penalty, sex and age,	ge proved I	by main pen	ıalty, sex a	ınd age, 20	2006/07							Table 11 Number
				Males					Females	Sé		
Main penalty	Total	All males	Under	16 to 20	21 to 30	Over 30	Over 30 All females	Under	16 to 20	21 to 30	Over 30	Companies
			16					16				
Total <sup>1</sup>	138,830	117,279	120	26,792	42,052	48,315	21,241	11	3,407	7,738	10,085	294
Custody	18,157	16,777	20	3,497	7,211	6,049	1,380	က	256	703	418	1
Community sentence	17,376	14,683	23	4,846	5,384	4,430	2,693	က	699	1,019	1,002	1
Financial penalty	85,119	72,331	10	14,717	25,340	32,264	12,499	_	1,580	4,256	6,662	274
Other sentence	18,178	13,488	29	3,732	4,117	5,572	4,669	4	902	1,760	2,003	20
												Row per cent
				Males					Females	Se		
Main penalty	Total	All males	Under	16 to 20	21 to 30	Over 30	Over 30 All females	Under	16 to 20	21 to 30	Over 30	Companies
			16					16				
Total	100	84	*	19	30	35	15	*	2	9	7	*
Custody	100	92	*	19	40	33	80	*	1	4	2	•
Community sentence	100	85	*	28	31	25	15	*	4	9	9	•
Financial penalty	100	85	*	17	30	38	15	*	2	2	80	*
Other sentence	100	74	*	21	23	31	26	*	2	10	11	*
											လ	Column per cent
				Males					Females			
		All males	Under	16 to 20	21 to 30	Over 30	Over 30 All females	Under	16 to 20	21 to 30	Over 30	Companies

1 Includes a small number of cases where age and sex are unknown

Main penalty

Total

100

93

100 4 10 66 20

100 9 13 55 23

100 8 20 46 26

100 27 27 9 9

100 6 13 59 22

100 13 9 67 12

**100** 17 13 60 10

100 13 18 55 55

100 17 19 8 56

100 14 13 62 12

100 13 13 61

Community sentence Financial penalty Other sentence

Custody Total

		1997/98	1998/99	1999/00	2000/01	2001/02	2002/03	2003/04	2004/05	2005/06	2006/07	% change 05/06-06/07
Total <sup>1</sup>		148,614	136,506	127,526	112,832	121,254	127,417	133,146	134,547	132,423	138,525	5
Custody <sup>2</sup>		16,299	16,027	15,894	15,656	16,499	17,326	16,584	16,716	16,670	18,157	9
Males	Total <sup>3</sup>	15,434	15,059	14,884	14,723	15,373	16,109	15,282	15,342	15,385	16,777	9
	Under 21	4,371	4,327	4,056	3,979	3,773	3,518	3,187	3,001	3,275	3,517	7
	21-30	6,955	6,664	6,985	6,850	7,339	7,891	7,492	7,244	6,700	7,211	8
	Over 30	4,108	4,066	3,842	3,893	4,260	4,700	4,603	5,096	5,410	6,049	12
Females	Total <sup>3</sup>	865	968	1,010	933	1,126	1,217	1,302	1,374	1,285	1,380	7
	Under 21	174	247	325	299	307	258	250	224	152	259	70
	21-30	460	475	497	454	531	638	654	717	636	703	11
	Over 30	231	246	188	180	288	321	398	433	497	418	-16
Communit	ty sentence <sup>2</sup>	12,515	12,921	12,366	12,488	13,800	15,939	15,565	17,013	17,314	17,376	О
Males	Total <sup>3</sup>	10,775	11,000	10,389	10,633	11,658	13,341	12,971	14,265	14,480	14,683	1
	Under 21	4,505	4,669	4,132	3,997	4,128	4,563	4,083	4,425	4,528	4,869	8
	21-30	3,866	3,884	3,754	3,963	4,469	5,136	5,055	5,466	5,433	5,384	-1
	Over 30	2,399	2,444	2,502	2,673	3,059	3,642	3,833	4,374	4,519	4,430	-2
Females	Total <sup>3</sup>	1,740	1,921	1,977	1,855	2,142	2,598	2,594	2,748	2,834	2,693	-5
	Under 21	459	547	548	544	515	562	518	569	594	672	13
	21-30	727	774	889	795	1,015	1,258	1,150	1,187	1,232	1,019	-17
	Over 30	553	597	539	516	612	777	926	992	1,008	1,002	-1
Financial <sub>I</sub>	penalty <sup>2</sup>	103,728	92,548	85,414	71,846	77,483	79,994	86,138	85,032	82,293	84,835	3
Males	Total <sup>3</sup>	89,723	81,179	75,019	62,034	67,583	68,395	73,014	71,640	69,896	72,334	3
	Under 21	17,819	16,168	14,841	12,755	14,129	14,108	14,498	13,891	14,127	14,727	4
	21-30	35,597	31,214	27,865	23,076	25,131	24,840	25,995	25,064	24,073	25,340	
	Over 30	35,380	32,926	31,549	25,571	28,049	29,431	32,517	32,680	31,693	32,264	2
Females	Total <sup>3</sup>	14,005	11,369	10,395	9,812	9,900	11,599	13,124	13,392	12,397	12,501	1
	Under 21	1,883	1,669	1,538	1,369	1,330	1,446	1,563	1,499	1,512	1,581	5
	21-30	5,562	4,469	3,867	3,639	3,694	4,040	4,597	4,638	4,274	4,256	
	Over 30	6,236	4,983	4,742	4,582	4,815	6,110	6,963	7,255	6,611	6,662	1
Other sent	tence <sup>2</sup>	16,072	15,010	13,852	12,842	13,472	14,158	14,859	15,786	16,146	18,157	12
Males	Total <sup>3</sup>	12,147	11,345	10,450	9,527	10,171	10,611	11,025	11,728	12,011	13,488	12
	Under 21	4,183	4,093	3,535	2,957	3,202	3,366	3,254	3,342	3,492	3,799	9
	21-30	3,687	3,293	3,164	3,103	3,312	3,504	3,591	3,628	3,657	4,117	13
	Over 30	4,209	3,918	3,704	3,418	3,643	3,738	4,179	4,758	4,862	5,572	15
Females	Total <sup>3</sup>	3,925	3,665	3,402	3,315	3,301	3,547	3,834	4,058	4,135	4,669	13
	Under 21	924	940	872	750	758	752	732	744	816	906	11
	21-30	1,434	1,403	1,253	1,267	1,288	1,373	1,538	1,541	1,556	1,760	
	Over 30	1,477	1,265	1,265	1,277	1,245	1,422	1,563	1,773	1,763	2,003	14

Includes sentence unknown.
 Excludes persons with sex unknown.
 Includes persons with age unknown.

Individual offenders with at least one charge proved in 2006/07 for a crime or relevant offence<sup>1</sup>,

by sex, age and number of convictions	d number of	convictior	ાડ										Table 13
			Num	ber of convic	Number of convictions in 2006/07	20,			Num	ber of convi	Number of convictions in 2006/07	20/9	
		1	2	3-5	6-10	>10	Total	1	2	3-5	6-10	>10	Total
				Number of individuals	ndividuals					% of inc	% of individuals		
All Persons <sup>2</sup>	All ages³	39,504	7,884	5,132	961	70	53,551	73.8	14.7	9.6	1.8	0.1	100.0
	Under 21	8,542	2,144	1,548	330	28	12,592	8.79	17.0	12.3	2.6	0.2	100.0
	21-30	13,813	3,035	2,087	387	29	19,351	71.4	15.7	10.8	2.0	0.1	100.0
	Over 30	17,149	2,705	1,497	244	13	21,608	79.4	12.5	6.9	1.1	0.1	100.0
Male Person	All ages³	32,782	6,782	4,500	822	26	44,942	72.9	15.1	10.0	1.8	0.1	100.0
	Under 21	7,236	1,932	1,396	297	22	10,883	66.5	17.8	12.8	2.7	0.2	100.0
	21-30	11,549	2,594	1,808	324	22	16,297	70.9	15.9	11.1	2.0	0.1	100.0
	Over 30	13,997	2,256	1,296	201	12	17,762	78.8	12.7	7.3	1.1	0.1	100.0
Female Person	All ages³	6,721	1,102	632	139	4	8,608	78.1	12.8	7.3	1.6	0.2	100.0
	Under 21	1,306	212	152	33	9	1,709	76.4	12.4	8.9	1.9	0.4	100.0
	21-30	2,263	4	279	63	7	3,053	74.1	14.4	9.1	2.1	0.2	100.0
	Over 30	3,152	449	201	43	_	3,846	82.0	11.7	5.2	1.1	0.0	100.0
		_	Number of occasions on		which a charge was proved	was proved			% of occas	ions on whic	% of occasions on which a charge was proved	as proved	
All Persons <sup>2</sup>	All ages³	39,504	15,768	18,364	6,825	988	81,347	48.6	19.4	22.6	8.4	1.1	100.0
	Under 21	8,542	4,288	5,633	2,343	357	21,163	40.4	20.3	26.6	11.1	1.7	100.0
	21-30	13,813	6,070	7,463	2,758	373	30,477	45.3	19.9	24.5	9.0	1.2	100.0
	Over 30	17,149	5,410	5,268	1,724	156	29,707	57.7	18.2	17.7	5.8	0.5	100.0
Male Person	All ages³	32,782	13,564	16,120	5,818	702	986'89	47.5	19.7	23.4	8.4	1.0	100.0
	Under 21	7,236	3,864	5,089	2,111	276	18,576	39.0	20.8	27.4	11.4	1.5	100.0
	21-30	11,549	5,188	6,461	2,287	281	25,766	44.8	20.1	25.1	8.9	1.1	100.0
	Over 30	13,997	4,512	4,570	1,420	145	24,644	26.8	18.3	18.5	5.8	9.0	100.0
Female Person	All ages³	6,721	2,204	2,244	1,007	184	12,360	54.4	17.8	18.2	8.1	1.5	100.0
	Under 21	1,306	424	544	232	81	2,587	50.5	16.4	21.0	9.0	3.1	100.0
	21-30	2,263	882	1,002	471	92	4,710	48.0	18.7	21.3	10.0	2.0	100.0
	Over 30	3,152	868	869	304	11	5,063	62.3	17.7	13.8	0.9	0.2	100.0
1 Dolovinst offences include common persons of the property	ommoo obiilogi o	4 +1	, odt to door		tackgood to to library boto lorger ville	o to hoo h	" horocoa		fond of or or	fire arms offenses as a security offenses	occopo,		

<sup>1</sup> Relevant offences include common assault, breach of the peace, racially aggravated conduct or harassment, firearms offences or social security offences.
2 Includes sex not known.
3 Includes age not known.

# Individual offenders with a charge proved for a crime or relevant offence<sup>1</sup> in 2006/07, by sex, age and number and type of previous convictions in 1997/98-2006/07

Table 14
Percentages

Number and		Sex		Age <sup>5</sup>			(Last)	sentence in 2	006/07	
type of previous convictions	Total⁴	Males	Females	Under 21	21-30	Over 30	Custody	Community	Monetary	Other
in 1997/98-2006/07 <sup>1</sup>								Sentence		
Number of persons with charge proved (=100%)	53,551	44,942	8,608	12,436	19,432	21,683	6,913	8,347	28,340	9,951
All previous convictions <sup>1</sup> None 1 or 2 3-10 Over 10	35 25 28 12	33 25 29 12	45 25 22 8	49 28 20 3	26 23 32 19	36 26 28 11	12 13 37 38	27 26 34 13	39 29 26 6	49 22 20 9
Previous custodial sentences None 1 or 2 3-10 Over 10	78 9 9 3	76 10 10 4	89 5 4 1	90 6 4	73 10 12 5	77 11 9 3	32 21 32 15	78 10 9 3	87 7 5 1	86 6 6 2
Previous community sentences None 1 or 2 3-10 Over 10	69 21 10 1	68 21 10 1	74 16 9 1	77 17 6	59 23 16 1	72 21 7	38 34 26 2	57 28 15 1	77 17 6	75 16 9
Previous solemn convictions <sup>2</sup> None 1 or 2 3-10 Over 10	87 12 2	85 13 2	94 5 - *	94 6 - *	83 15 2	87 12 1 *	60 33 7 -	87 11 1 *	92 8 - *	92 8 1 *
Non-sexual crimes of violence <sup>3</sup> None 1 or 2 3-10 Over 10	91 8 - -	91 9 - -	94 5 -	95 5 - -	87 12 1	93 7 -	76 23 1	91 9 - -	94 6 - -	94 6 -
Crimes of dishonesty <sup>3</sup> None 1 or 2 3-10 Over 10	69 16 11 4	69 16 11 4	71 15 11 4	82 13 5	59 19 15 7	71 15 10 4	39 20 25 16	64 19 12 5	76 15 7 2	76 12 8 3
Drug offences <sup>3</sup> None 1 or 2 3-10 Over 10	81 16 3	80 17 3	87 12 2 *	93 7 -	75 21 4	80 16 3	67 27 6	80 17 3 *	83 15 2	86 11 2 *

<sup>1</sup> Convictions for crimes or common assault, breach of the peace, racially aggravated conduct or harassment, firearms offences or social security offences. Excludes convictions outwith Scotland.

<sup>2</sup> Convictions in the High Court or in a sheriff and jury court.

<sup>3</sup> Where main crime or offence.

<sup>4</sup> Includes age not known.

<sup>5</sup> Age as at date of last sentencing occasion in 2006/07.

Bail orders made  $^{(1)(2)}$  by main charge, 2002/03-2006/07

	Non-sexual			Fire-raising	Handling an						Motor	
	crimes of	Crimes of	Crimes of	vandalism	offensive	Drug	Other	Common	Breach of	Miscellaneous	vehicle	
Year	violence	indecency	dishonesty	etc.	weapon	offences	crimes <sup>(3)</sup>	Assault	the peace	offences <sup>(4)</sup>	offences	Total <sup>(5)</sup>
	Nimber:											
2002/03		741	13,010	2,565	1,976	2,731	4,246	7,567	4,281	1,863	4,271	47,270
2003/04		876		2,978	2,328	3,116	4,644	8,568	4,837	2,256	4,487	50,718
2004/05		984		3,323	2,632	3,341	4,516	9,890	5,776	2,508	3,825	53,438
2002/06		1,126		3,599	2,820	3,532	5,344	10,955	6,682		3,820	56,913
2006/07	7 4,213	1,108	12,526	4,064	3,376	3,907	6,391	12,669	7,300	3,359	4,269	63,438
percentage	percentage change from 2005/06 to 2006/07	5/06 to 2006/07										
	1	-2	8	13	20	11	20	16	6	11	12	11
	Index (2002/03=100):	(00)										
2002/03		100	100	100	100	100	100	100	100	100	100	100
2003/04	104	118	95	116	118	114	109	113	113		105	107
2004/05	5 109	133	94	130	133	122	106	131	135	135	06	113
2005/06	107	152	88	140	143	129	126	145	156	162	88	120
2006/07	7 108	150	96	158	171	143	151	167	171	180	100	134
	an bareals semins to exchange as a shew stabilist	Seta esta esta esta esta esta esta esta e	elo semiro to er	an posos								
0000		מש מ אבו בכו וומי	אים פטווווים וט ספ		3	1	3	3	•		•	'
2002/03	3	14	15	12	.51	_	19	18	0	S	1	_
2003/04	46	17	15	12	26	7	18	19	7	2	1	9
2004/05	5 49	18	16	12	28	80	18	19	7	5	1	7
2002/06	6 51	23	17	12	30	80	20	22	80	9	1	80
2006/07	7 50	22	18	13	34	6	20	23	6	9	1	80
1 Exclide	1 Excludes modifications to existing hail orders persons counted once only where more than one hail order on same day	victing hail orde	ere nersons co	Included once on	v where more tha	and hail and a	rep emes do r					

Excludes modifications to existing bail orders, persons counted once only where more than one bail order on same day

2. The recording of bail orders has improved over time, so some caution is needed when comparing changes from earlier years

Includes crimes against public order, prevention of terrorism acts and crimes against public justice etc
 Includes racially aggravated harassment / conduct, drunkenness, offences by licensed persons etc
 Includes in 2006-07, 49 persons where main offence not known, and 207 persons where bail was granted following the lodging of an appeal. Other years also include some numbers of these

# Bail orders by main charge, sex and age, 2006/07<sup>(1)</sup>

Table 16

	Number	% of total
Main charge		
Non-sexual crimes of violence	4,213	7
Crimes of indecency	1,108	2
Crimes of dishonesty	12,526	20
Fire-raising, vandalism, etc	4,064	6
Handling an offensive weapon	3,376	5
Drug offences	3,907	6
Other crimes	6,391	10
Common assault	12,669	20
Breach of the peace	7,300	12
Other miscellaneous offences	3,359	5
Motor vehicle offences	4,269	7
Sex		
Male	53,269	84
Female	9,187	14
Not known	982	2
Age		
Under 21	15,882	25
21-30	22,639	36
Over 30	24,917	39
Total <sup>(2)</sup>	63,438	100

<sup>1.</sup> Excludes modifications to existing bail orders. Persons counted once only where mor 2. Totals include persons where main offence not known, and where bail was granted following the lodging of an appeal.

Year	All Courts <sup>(3)</sup>	District	Sheriff	High	All Courts <sup>(3)</sup>	District	Sheriff	High
	number of Bail	orders			percentages			
2002/03	47,270	5,217	41,773	280	100	11	88	1
2003/04	50,718	6,541	43,717	460	100	13	86	1
2004/05	53,438	5,720	47,276	427	100	11	88	1
2005/06	56,913	5,663	50,846	383	100	10	89	1
2006/07	63,438	6,480	56,434	511	100	10	89	1

<sup>1.</sup> Excludes modifications to existing bail orders, persons counted once only where more than one bail order on same day

<sup>2.</sup> The recording of bail orders has improved over time, so some caution is needed when comparing changes from earlier years 3. Includes some records where court is not assigned

Offences with a charge proved in 2005/06 and 2006/07, with a Bail Aggravator recorded<sup>(1)</sup>

Table 18

			2005/06					2006/07		
		(Nun	nber)	(Pe	r cent)		(Nun	nber)	(Pe	r cent)
	Total	Bail Agg	gravator	Bail Ag	gravator	Total	Bail Age	gravator	Bail Ag	gravator
Main crime or offence	Offences	Yes	No	Yes	No	Offences	Yes	No	Yes	No
All crimes and offences	182,332	25,794	156,538	14	86	187,837	28,965	158,872	15	85
Bail Aggravators as a percentage of bail orders made:		45					46			
All crimes	60,230	12,977	47,253	22	78	63,723	15,022	48,701	24	76
All Crimes	60,230	12,977	41,253	22	70	63,723	15,022	40,701	24	70
Non-sexual crimes of violence	2,678	308	2,370	12	88	2,598	543	2,055	21	79
Homicide	107	14	93	13	87	104	16	88	15	85
Serious assault and attempted murder	1,631	122	1,509	7	93	1,496	246	1,250	16	84
Robbery	623	118	505	19	81	637	218	419	34	66
Other	317	54	263	17	83	361	63	298	17	83
Crimes of indecency	1,145	158	987	14	86	1,148	185	963	16	84
Rape and attempted rape	74	7	67	9	91	53	4	49	8	92
Indecent assault	117	7	110	6	94	143	11	132	8	92
Lewd and indecent behaviour	534	27	507	5	95	513	27	486	5	95
Other	420	117	303	28	72	439	143	296	33	67
Crimes of dishonesty	26,067	6,771	19,296	26	74	26,134	7,233	18,901	28	72
Housebreaking	2,783	707	2,076	25	75	2,716	788	1,928	29	71
Theft by opening a lockfast place	1,902	430	1,472	23	77	1,870	495	1,375	26	74
Theft of a motor vehicle	1,930	409	1,521	21	79	2,006	503	1,503	25	75
Shoplifting	9,597	3,393	6,204	35	65	9,919	3,604	6,315	36	64
Other theft	4,596	1,031	3,565	22	78	4,617	1,094	3,523	24	76
Fraud	3,129	373	2,756	12	88	3,011	322	2,689	11	89
Other	2,130	428	1,702	20	80	1,995	427	1,568	21	79
Fire-raising, vandalism, etc	6,682	828	5,854	12	88	6,981	993	5,988	14	86
Fire-raising	261	37	224	14	86	317	34	283	11	89
Vandalism, etc	6,421	791	5,630	12	88	6,664	959	5,705	14	86
Other crimes	23,658	4,912	18,746	21	79	26,862	6,068	20,794	23	77
Crimes against public justice	9,433	2,728	6,705	29	71	11,142	3,517	7,625	32	68
Handling an offensive weapon	4,023	780	3,243	19	81	4,096	850	3,246	21	79
Drugs	10,086	1,390	8,696	14	86	11,400	1,654	9,746	15	85
Other	116	14	102	12	88	224	47	177	21	79
All offences	122,102	12,817	109,285	10	90	124,114	13,943	110,171	11	89
Miscellaneous offences	54,255	8,279	45,976	15	85	56,934	9,444	47,490	17	83
Common assault	18,853	2,848	16,005	15	85	19,880	3,365	16,515	17	83
Breach of the peace	25,183	4,576	20,607	18	82	26,554	5,181	21,373	20	80
Drunkenness	432	80	352	19	81	382	73	309	19	81
Other	9,787	775	9,012	8	92	10,118	825	9,293	8	92
Motor vehicle offences	67,847	4,538	63,309	7	93	67,180	4,499	62,681	7	93
Dangerous and careless driving	4,832	286	4,546	6	94	5,076	317	4,759	6	94
Drunk driving	8,847	553	8,294	6	94	8,984	582	8,402	6	94
Speeding	12,583	28	12,555	*	100	13,773	44	13,729	*	100
Unlawful use of vehicle	30,752	3,408	27,344	11	89	28,885	3,282	25,603	11	89
Vehicle defect offences	3,055	51	3,004	2	98	3,090	68	3,022	2	98
				3	97				3	97
Other	7,778	212	7,566	3	97	7,372	206	7,166	3	

<sup>1.</sup> Indicating that the offence was committed while the offender was on bail

# Bail-related Offences<sup>(1)</sup> with a Charge Proved, 2002/03 to 2006/07

Table 19

	2002/03	2003/04	2004/05	2005/06	2006/07	% change 2005/06 to 2006/07
All Bail-related Offences	5,534	5,840	6,102	5,995	7,409	24
Bail-related offences as a percentage of bail orders made	12	12	11	11	12	
High Court	51	42	38	42	20	-52
Sheriff Solemn	216	243	233	294	332	13
Sheriff Summary	4,848	5,175	5,578	5,415	6,821	26
District Court	419	380	253	244	236	-3
Age:						
Under 21	1,576	1,575	1,781	1,762	2,544	44
21-30	2,285	2,555	2,345	2,177	2,472	14
Over 30	1,673	1,710	1,976	2,056	2,393	16
Male	4,867	5,057	5,351	5,234	6,594	26
Female	667	783	751	761	815	7
Main result of proceedings:						
Custody	1,445	1,448	1,476	1,717	2,161	26
Community	950	1,085	1,297	1,242	1,454	17
Monetary	1,429	1,444	1,451	1,354	1,698	25
Other	1,710	1,863	1,878	1,682	2,096	25

Bail offences other than committing an offence on bail (includes the offences of breach of bail conditions and failure to appear in court having been granted bail)

Year	Number of vehicles currently licensed at 31 December <sup>1</sup>	Offences recorded by the police	Recorded offences per 1,000 vehicles licensed	Offences where charge proved in court	Fiscal conditional offers for motor vehicle offences <sup>2</sup>	Police conditional offers of fixed penalties sent <sup>3,4</sup>	Vehicle defect rectification scheme <sup>3</sup>	Police fixed penalties issued: stationary motor vehicle offences <sup>3,4</sup>
1997/98	2,023	340	168	84	8	124	31 <sup>4</sup>	439
1998/99	2,073	367	177	78	9	152	35 <sup>4</sup>	397
1999/00	2,131	347	163	77	8	168	31 <sup>4</sup>	296
2000/01	2,188	341	156	62	7	160	n/a	186
2001/02	2,262	368	163	69	8	175	n/a	180
2002/03	2,330	355	152	76	6	161	n/a	164
2003/04	2,383	435	183	79	9	231	n/a	143
2004/05	2,448	424	173	72	10	281	n/a	106
2005/06	2,531	380	150	68	10	241	n/a	99
2006/07	2,587	375	145	67	14	223	n/a	105

<sup>1</sup> Estimates from the Vehicle Information Database.

<sup>2</sup> Reports to the Procurators Fiscal disposed of by a conditional offer. Figures relate to cases which were closed as offer accepted.

<sup>3</sup> From 1997/98 to 2003/04 data are on a calendar year basis - 1997/98=1997, etc.

<sup>4</sup> Includes estimated data.

Motor vehicle offences recorded by the police by type of offence, 1996/97 and 2002/03-2006/07 Table 21

Motor vehicle offences recorded by the	· · · · ·	•					Table 21
Type of offence	1997/98	2002/03	2003/04	2004/05	2005/06	2006/07	% change 05/06-06/07
Total Offences	339,581	354,559	434,913	424,262	380,397	375,033	-1
Serious Driving Offences							
Dangerous driving	2,140	2,796	2,842	3,002	2,873	3,044	6
Careless driving	14,093	9,884	9,194	10,060	10,083	10,557	5
Drunk Driving of which:	11,118	11,838	11,571	11,061	11,257	11,704	4
Driving while unfit through drink or drugs	935	940	828	769	809	761	-6
In charge while unfit through drink or drugs	189	133	151	17	102	111	9
Driving with excess blood alcohol	7,634	7,892	7,837	7,465	7,337	7,652	4
In charge with excess blood alcohol	272	488	507	548	693	754	9
Failing to provide breath specimen at the roadside Failing to provide breath, blood or urine specimen at a	1,032	1,014	915	941	946	1,041	10
police station	1,056	1,371	1,333	1,321	1,370	1,385	1
Failing to stop after accident	9,250	7,242	7,373	8,382	8,244	7,225	-12
Driving while disqualified	4,151	5,129	4,907	4,002	3,853	3,676	-5
Speeding Offences							
Speeding in restricted areas	61,496	66,422	120,949	123,926	93,495	70,758	-24
Other speeding and related offences <sup>(1)</sup>	34,671	51,311	78,686	86,642	74,749	93,068	25
Signal and Direction Offences							
Traffic direction offences	18,861	17,255	23,362	24,399	24,396	22,911	-6
Pedestrian crossing offences	5,498	3,362	6,071	5,542	4,511	3,767	-16
Lighting, Construction & Use Offences							
Lighting offences	26,383	24,509	18,383	11,884	9,876	8,134	-18
Construction & use regulations	35,948	21,957	18,811	15,138	14,056	13,036	-7
Documentation Offences							
Vehicle excise licence offences	23,136	27,197	27,815	18,050	17,966	17,699	-1
No test certificate	11,887	14,931	14,082	9,668	9,007	8,399	-7
Driving licence offences	11,573	18,377	18,872	15,940	15,288	14,232	-7
Third party insurance offences	21,712	30,512	30,314	25,202	25,140	25,228	0
Registration/identification offences	4,841	3,372	3,536	3,814	3,866	3,824	-1
Other Offences							
Failure to provide information to identify driver	367	615	761	656	728	852	17
Tachograph etc offences	8,773	3,085	3,288	2,405	1,894	2,603	37
Seat belt offences	30,613	31,012	28,123	29,653	27,308	28,859	6
Parking offences	951	601	587	511	419	2,321	454
Other offences <sup>2</sup>	2,119	3,152	5,386	14,325	21,388	23,136	8

<sup>1</sup> Includes other speeding, clearway and motorway offences

<sup>2</sup> Includes the offence of driving while using a mobile phone, introduced in December 2003.

Police conditional offers for moving vehicle offences by type of offence <sup>1</sup> , 1997-2006/07	ing vehicle	offences by	rype of of	fence <sup>1</sup> , 199	7-2006/07					Table 22
Type of offence	1997	1998	1999 <sup>5</sup>	2000	2001	2002	2003	2004/05	2002/06	2006/07
Total	123,614	152,332	168,198	159,782	175,184	161,360	231,163	280,900	240,609	223,474
Speeding (restricted areas):	43,375	53,009	65,473	59,153	65,427	63,682	99,242	110,460	82,499	56,294
Automatic Detection <sup>2,3</sup>	15,664	14,120	28,319	30,217	42,974	42,298	78,557	73,568	51,989	40,829
Other <sup>2,2</sup>	27,711	38,889	37,154	28,936	22,453	21,384	20,685	36,892	30,510	15,465
Speeding (other):	25,791	36,083	39,006	42,808	37,122	41,115	65,771	82,780	74,284	85,398
Automatic Detection <sup>2,3</sup>	11,481	16,403	20,526	22,511	22,881	27,774	53,782	62,222	44,489	59,174
Other <sup>2,3</sup>	14,310	19,680	18,480	20,297	14,241	13,341	11,989	20,558	29,795	26,224
Traffic direction offences:	14,746	14,602	12,002	12,416	14,234	16,271	19,437	23,514	25,015	20,117
Automatic Detection <sup>2</sup>	1,485	1,815	1,782	1,871	3,521	2,696	8,499	9,636	11,643	12,046
Other <sup>2</sup>	13,261	12,787	10,220	10,545	10,713	13,575	10,938	13,878	13,372	8,071
Other offences <sup>4</sup>	39,072	48,638	43,771	45,405	51,920	40,292	46,713	64,146	58,811	61,665

1 Includes estimated data. Totals may not sum to constituent parts due to missing data

2 During 1997 and 1998 the automatic detection system in Tayside was not operational.

3 The split into automatic detection and other is estimated for Central from April 1997 to December 2000. Central and Northern included in subtotals

for 2001 and 2002, but not in the breakdown into automatic detection and other categories.

4 Other offences include construction and use, driving licence, vehicle excise licence, parking, motorway traffic, seat belt and other motor vehicle offences. The figure for 2006/07 includes an estimated 19,954 offences of driving while using a mobile telephone. 5 The total includes 7,946 offers in Central which could not be broken down by offence type.

Type of offence	1997	1998	1999 ³	2000 ء	2001 4	2002 گ	2003	2004/05	2002/06	2006/07
Speeding (restricted areas):										
Automatic Detection <sup>1,2</sup>	36	27	43	51	99	99	79	29	63	73
Other <sup>12</sup>	64	73	22	49	34	34	21	33	37	27
Speeding (other):										
Automatic Detection <sup>1,2</sup>	45	45	53	53	62	89	82	75	09	69
Other <sup>1,2</sup>	55	22	47	47	38	32	18	25	40	31
Traffic direction offences:										
Automatic Detection 1	10	12	15	15	25	17	44	41	47	09
Other <sup>1</sup>	06	88	85	85	75	83	26	59	53	40
										•

1 During 1997 and 1998 the automatic detection system in Tayside was not operational.

2 The split into automatic detection and other is estimated for Central from April 1997 and for Northern in 2001.

3 Includes estimated data.

4 Excludes Central and Northern.5 Excludes Northern.

Motor vehicle offences with a charge proved by type o	4	offence, 1	1997/98 - 2006/07	2006/07							Table 24
Type of offence	1997/98	1998/99	1999/00	2000/01	2001/02	2002/03	2003/04	2004/05	2005/06	2006/07	% change 05/06 - 06/07
Total offences	83,734	77,912	76,948	61,797	69,091	76,464	78,657	72,139	67,847	67,180	1-
Serious Driving Offences											
Dangerous driving	1,215	991	962		959	1,211	1,184				19
Careless driving	5,546	4,713	4,299		3,849	4,057					1
Drunk Driving of which:	9,452	8,345	8,527	7,238	7,477	10,688	9,194	8,981	8,847	8,984	7
Driving while unfit through drink or drugs	518	400	436	433	474	809	459	452	430	429	0
In charge while unfit through drink or drugs	51	108	22	53	55	77		. 49	9 52	62	19
Driving with excess blood alcohol	7,254	6,471	6,544	5,355	5,610	8,258	7,129	, O	6,785	6,892	2
In charge with excess blood alcohol	235	302	333	263	277	454					0
Failing to provide breath specimen at the roadside	440	305	310	274	253	279	240	264	1 259	226	-13
raining to provide preatin, blood of unite specifier at a police station	954	759	847	860	808	1,012	902	296	, 910	962	9
Failing to stop after accident	2,761	2,510	2,293	1,369	1,523	1,520	1,529	1,419	1,363	1,347	1-
Driving while disqualified	3,494	3,323	3,207		3,377	4,093					9
Speeding Offences	,										
Speeding in restricted areas	6,821	6,987	8,357	4,678	3,454						-
Other speeding offences <sup>1</sup>	5,837	6,346	7,427	5,095	6,885	7,576	9,755	10,741	9,726	10,378	
Signal and Direction Offences			!								;
Traffic direction offences	1,892	1,619	1,711	1,279	1,6/5	<del>-</del>			<del>-</del>	Ę.	83 9
Pedestrian crossing offences	515	3/0	6/7	200	245	<u>6</u>	218	69L	502	67.7	7.7
Lighting, Construction & Use Offences											,
Lighting offences	1,523	1,318	1,134		1,136	1,043					မှ '
Construction & use regulations	4,145	3,548	2,973	1,949	1,813	2,447	2,823	2,718	2,400	2,477	ო
Documentation Offences											
Vehicle excise licence offences	5,896	5,984	4,496		4,542	3,442					9/-
No test certificate	4,425	3,348	3,146		3,466	3,550					-2
Driving licence offences	6,557	5,985	6,057		7,038						-5
Third party insurance offences	16,835	15,353	15,247	, ,	16,845	9	19	16,	15,	15	1-
Registration/identification offences	376	446	400	168	167	158	247	213	171	201	18
Other Offences											
Failure to provide information to identify driver	109	92	84	74	187	296					32
Tachograph etc offences	2,303	2,051	1,721		864	1,000					ဇှ
Seat belt offences	2,842	2,788	2,932	2,401	2,356	2,087	2,018	Ť	1,503	Ť	-5
Mobile phone offences	•	-	•		-			291		944	31
Parking offences	44	313	369		21	16					-33
Other offences	749	1,482	1,324	1,087	1,212	860	888	852	1,579	714	-55
1 Indiados motorios ond alcomos officions											

1 Includes motorway and clearway offences

2
ĕ
, 2006/07
ngs,
oceedings , 2006/0
f proceedings,
ngs,
of proceedings,
of proceedings,
of proceedings,
ence and result of proceedings,
pe of offence and result of proceedings,
gainst by type of offence and result of proceedings,
ded against by type of offence and result of proceedings,
ceeeded against by type of offence and result of proceedings,
ss proceeeded against by type of offence and result of proceedings,
ss proceeeded against by type of offence and result of proceedings,
le offences proceeeded against by type of offence and result of proceedings,
offences proceeded against by type of offence and result of proceedings,

Ye of offeice         % not proved of the proved of th	Disqual   Disqual   III   IIII   IIIII   IIIIII	Endorse	Total 64,005 772 3,423 7,680 289 40 6,066 365 763 763 763 763 763 763 763 763 763 763	Disqual Erified -	Endorse -ment	Total	Disqual -ified	Endorse		
Type of offence         proved (1)	1116d 13 1,688 111 214 111 351 111 351 57 50 57 50 77 60 74 2 71 66 71 66	77 77 77 77 77 77 77 77 77 77 77 77 77	22 22 28 29 29 29 29 29 29 29 29 29 29 29 29 29	٠	mont				se	Se -
20         67,180         21,460         32,104         1,913           mol or drugs         1,258         1,033         171         233           mix or drugs         34         6,284         8,519         3,022         11           mix or drugs         34         6,284         4,10         9         57           not         27         413         333         48         12         57           cohol         27         413         333         48         12         4           non at the roadside         27         413         333         48         12         4           nor at the roadside         27         413         323         88         148         1,163           1 or unine specimen at a police station         27         3,027         2,750         148         1,163           2         1,347         2,65         149         3,195         -         -           2         1,274         2,750         148         1,163         -           3         1,247         2,5         849         -         -           40         61,378         1,141         8,96         -         -		<b>77</b> 9 9 8 8 7 - <b>4</b> 2 <b>7</b> 9 9 9 9 9 9 9 9 9 9 9 9 9 9 9 9 9 9 9			1110111	Ctai		-ment		Total
to or drugs  to or		ου α α · 4 · · α · ν · φ	772 3,423 7,680 289 40 6,066 365 157		27,760	8,500	1,561	3,879	_	2,762
for drugs       for drugs       ink or drugs       ink or drugs       ink or drugs       ink or drugs       33     429     410     9     57       hol       cohol     473     429     410     9     57       nen at the roadskide     76     226     46     12     5       nen at the roadskide     76     226     881     65     7       for urine specimen at a police station     24     962     881     65     7       for urine specimen at a police station     24     962     881     65     7       7     3,027     2,750     148     1,163       7     3,027     2,750     148     1,163       8     1,254     49     888     -       12     229     14     195     -       12     229     14     195     -       13     2,477     25     849     -       13     1,277     25     849     -       13     1,277     25     849     -       14     195     -     -       15     222     14     34     -       22     7,852		ο ro so	3,423 7,680 7,680 289 40 6,066 365 157	700	,	7	ć	•		Č
7     8,994     8,519     34       7     429     410     9     57       7     43     429     46     12     57       8     44     45     43     323     38       1     27     413     323     85     9       2     226     881     65     71       1     43     323     881     65     71       1     1,347     265     967     71       2     1,347     265     967     71       2     1,347     265     967     71       2     1,347     265     967     71       3,027     2,750     148     1,163       2     10,378     1,141     8,996     -       1     2,395     14     195     -       1     2,29     14     195     -       2     10,378     1,141     8,996     -       3     2,27     2,750     14     195       4     613     2     13     -       5     40     613     2     34       6     1,922     24     34       7     2,856     703     4,582<		0 8	7,680 289 40 6,066 365 157 763	517	927.2	316	18	225		977
c or drugs     33     429     410     9     57       nink or drugs     34     62     46     12     57       hol     27     413     323     85     9       cohol     76     226     68     126     4       nen at the roadside     76     226     881     65     71       I or urine specimen at a police station     58     1,347     266     967     73       7     3,027     2,750     148     1,163       7     3,027     2,750     148     1,163       2     3,395     1,44     8,996     -       2     1,254     49     888     -       12     229     14     195     -       2     1,277     25     849     -       3     2,477     25     849     -       5     1,922     24     34     -       5     1,922     24     34     -       6     1,922     24     34     -       6     1,922     24     34     -       7     15,478     6,153     8,438     21       8     1,922     24     34     -		0 · 4 · · 0 · × 9	289 40 6,066 365 157 763	7,386	265	174	116	38		749
ord     34     662     46     12     5       hol     27     413     323     85     235       hol     27     282     6,892     6,791     45     235       nen at the roadside     76     226     681     65     71       for unine specimen at a police station     58     1,347     265     967     35       7     3,027     2,750     148     1,163       2     3,395     149     3,193     -       2     10,378     1,141     8,996     -       2     10,378     1,141     8,996     -       3     2,29     14     195     -       40     613     2,89     -     -       56     1,294     49     8,98     -       56     1,292     24     -       56     1,922     24     34     -       56     1,922     24     34     -       56     1,922     24     34     -       57     7,885     703     4,582     4       7     15,478     6,153     8,438     21		.40 / 6	40 6,066 365 157 763	284	2	13	12	1		02
Differes  1		4 · · 2 · / 2 8	6,066 365 157 763	29	10	00	7	_		6
cohol         27         413         323         86         9           nen at the roadside         7         226         68         126         7         7           f or urine specimen at a police station         58         1,347         265         967         77           58         1,347         265         967         77           7         3,027         2,750         148         1,163           2         10,378         1,141         8,996         -           2         1,0378         1,141         8,996         -           2         1,254         49         663         -           3         2,27         1,141         8,996         -           4         613         2,27         14         195         -           3         2         229         14         195         -           4         613         2         49         613         -           5         40         613         2         44         -           5         40         613         4         -           5         40         613         4         -      <		2	365 157 763	6,029	28	2	26	4		527
Transition of the roadside for unine specimen at a police station		36 7 2 .	157 763	282	82	80	9	2		31
Or urine specimen at a police station   24   962   881   65   71		3 7 2	763	52	06	49	6	28		16
7 3,027 2,056 967 1,163  2 3,395 149 3,193  2 10,378 1,141 8,996  2 10,378 1,141 8,996  2 10,378 1,141 8,996  2 10,378 1,141 195  2 2,477 2,29 14 195  2 2,477 2,5 849  2 1,922 2,4 34  2 2,778 6,153 8,438  2 1,5478 6,153 8,438  2 1,5478 6,153 8,438		36		710	20	32	56	n		96
7 3,027 2,750 148 1,163  2 3,395 149 3,193 -  2 10,378 1,141 8,996 -  2 2 1,254 49 858 -  12 229 14 195 -  2 3,395 1,141 8,996 -  2 1,254 29 14 195 -  2 2,477 25 849 -  2 402 1 -  5 5 1,922 24 34 -  5 5 1,922 24 34 -  13 15,478 6,153 8,438 21		36	666	189	747	249	31	179		49
2 3.396 149 3.193 - 2 10.378 1,141 8,996 -  23 1,254 49 858 - 12 229 14 195 -  31 2,477 25 849 -  25 402 1 -  56 1,922 24 34 -  56 1,922 24 34 -  15,478 6,153 8,438 21			871	803	53	102	72	22		891
2 3.395 149 3.193 - 2 10.378 1,141 8,996 - 23 1.254 49 856 - 72 229 14 195 - 73 2,477 25 849 - 24 34 - 56 1,922 24 34 - 73 15,476 6,153 8,438 2.1										
2 10,378 1,141 8,996 -  23 1,254 49 858 -  72 229 14 195 -  73 2,477 25 849 -  25 402 1 -  56 1,922 24 34 -  7855 703 4,582 4  71 15,478 6,153 8,438 21	•	•	3,374	146	3,182	20	ဂ	7		-
23 1,254 49 858		1	10,314	1,134	8,962	09	9	33		4
25     1,254     14     195     -       40     613     2     13     1       31     2,477     25     849     -       25     402     1     -     -       56     1,922     24     34     -       22     7,885     703     4,582     4       13     15,478     6,153     8,438     21			1 176	Α.	250	7	c	20		,
40     613     2     13     1       31     2,477     25     849     -       25     402     1     -     -       56     1,922     24     34     -       22     7,855     703     4,582     4       13     15,478     6,153     8,438     21			216	3 5	190	12	- c	2		
40     613     2     13     1       31     2,477     25     849     -       25     402     1     -     -       56     1,922     24     34     -       22     7,855     703     4,582     4       73     15,478     6,153     8,438     21										
25 402 1			474	2 5	282	134	' '	7		4 5
25 402 1	1	1	6	2	70	9	4	30		2
ince offences 25 402 1			!							!
ences 22 7,855 703 4,582 4 1 1		•	345	' (	' !	45	Ψ.	';		15
72 1,050 1/03 4,062 4 13 15,478 6,153 8,438 21		١, ۲	1,116	19	1/	7,76	4 (	47 000		8 8
12 05,100 0,100 0,100		4 4	5,200	497 1047	3,087	2,444	173	1,398		3 2
201	63 -	= '	158	ř ř	† ' ()	43	5	200,-	•	- '
Other Offenore										
information to identify driver		•	210	4	105	22		19		9
30 1,137 1	•	'	1,035	,	'	66	-	'		က
77 1,470 3		•	1,397	က	2	73	•	2		
ances 8		•	927	2	4	15	•	_		5
9 77		'	4 2	1 7	- i	2 2	٠ (	' 8		' ?

Type of offence	Up to £25	£26-£50	£51-£100	£101-£200	£201-£300	£301-£400	£401-£500	Over £500	No separate	Total	Average
Total offences	395	4,531	16,794	17,511	8,202	3,497	1,805	1,068	ngure 202	54,005	Tine(₺) 182
Serious Driving Offences Dangerous driving Careless driving Drunk Driving of which:	' ო ←	1 88 4 4	36 669 173	178 1,360 1,293	194 839 2,418	140 283 2,036	106 117 1,096	114 60 640	ю <b>4</b> о	772 3,423 7,680	380 216 353
Driving while unfit through drink or drugs In charge while unfit through drink or drugs Driving with excess blood alcohol In charge with excess blood alcohol Failing to provide breath specimen at the roadside Failing to provide breath, blood or urine specimen at a police station	111161	7 1 2 - 9 1	8 2 8 4 4 5 4 5 6 6 6 6 6 6 6 6 6 6 6 6 6 6 6	46 12 952 73 73 62 148	84 1,919 137 27 237	85 4 1,670 86 7 7	43 6 897 37 4 4	20 2 2 536 24 2 3	- 10 10-	289 40 6,066 365 157 763	345 305 361 328 195 341
Failing to stop after accident Driving while disqualified	4 '	71	324 61	421 249	132 251	26 117	111	2 79	∞ ∞	999 871	157 340
<b>Speeding Offences</b> Speeding in restricted areas Other speeding offences <sup>2</sup>	~ ~	56 38	1,672 4,018	1,380 4,335	212 1,405	39	10 153	4 60	' 2	3,374 10,314	125 155
Signal and Direction Offences Traffic direction offences Pedestrian crossing offences	o ←	160	724 152	266 49	17	4 '	1 1	1 1	ო '	1,176 216	92 94
Lighting, Construction & Use Offences Lighting offences Construction & use regulations	32 43	214 405	211 829	14 453	- 191	99	59	- 42	2 2 28	474 2,179	59
Documentation Offences Vehicle excise licence offences No test certificate Driving licence offences Third party insurance offences Registration/identification offences	7 255 183 19	88 451 1,279 305 80	197 553 2,856 2,555 63	51 67 763 5,886 8	- 85 2,328 2	2 - 10 406	3 125	- ' ' ' ' '	- 12 22 45	345 1,116 5,200 11,731	82 72 88 183 66
Other Offences Failure to provide information to identify driver Tachograph etc offences Seat belt offences mobile phone offences Parking offences Other offences A Facilides for which no separate figure given	39 8 8 9 9 9 9 9 9 9 9 9 9 9 9 9 9 9 9 9	31 100 682 360 -	76 229 694 508 3 191	56 549 7 7 52 1	27 75 - 3 3	æφ ' ω	4 0 1 1 1 9	. 6 4	0 <del>1</del> 0 ' ' 0	210 1,035 1,397 927 4	144 153 57 66 104

Disqualification period by type of offence and length of disqualification,	of disqua	lification,	2006/07											Table 27
Type of offence	3 months or less	4-6 months	7-12 months	13-18 months	19-24 months	25-36 months	Over 3 yrs Over 5 yrs to 5 yrs	Over 5 yrs to 10 yrs	Over 10 years	Till pass test	Life	No separate figure	Total	Average length of disqual-ification (months) (1)
Total offences	959	4,137	6,782	2,834	2,243	1,940	1,440	446	69	437	104	69	21,460	20
Serious Driving Offences														
Dangerous driving	15	24		94	121	83	74	20	က	281	7	2	1,033	24
Careless driving	100			4	21	10		•	•	21	7	_	594	6
Drunk Driving of which:	27		3,410	2,156	980	1,016		92	7	64	17	7	8,519	19
Driving while unfit through drink or drugs		1	171	69	51	73	33	4	-	က	2	2	410	23
In charge while unfit through drink or drugs	_	4	21	6	2	က	_	2	•	2	•	_	46	18
Driving with excess blood alcohol	4	4	2,669	1,865	837	759	513	70	6	46	13	2	6,791	22
In charge with excess blood alcohol	13	63		39	21	42	10	ဂ	•	_	2	ო	323	17
Failing to provide breath specimen at the roadside	4	10		80	2	5	2	_	•	•	•	_	68	16
Failing to provide breath, blood or urine specimen at a police station	4	12		166	64	134	80	15	_	12	•	2	881	23
Failing to stop after accident	31	84		16	15	8	'	2	,	7	'	_	265	11
Driving while disqualified	4	80	453	168	200	523	581	262	42	45	29	15	2,750	40
Speeding Offences Speeding in restricted areas Other sneeding offences <sup>(2)</sup>	21	124	1 29		7 '	· <del>-</del>				٠ -		<del>-</del> 2	149	വ യ

9

49 14

6 ~

2 25

0 0 1 4

24 703 6,153

23 23

. . 45 .

. . 64

-7 136

1 21 276

--64 537

, 44 44 338

5 228 2,060

, t 48 264

Documentation Offences
Vehicle excise licence offences
No test certificate
Driving licence offences
Third party insurance offences
Registration/identification offences

13

13 6 8

Other Offences											
Failure to provide information to identify driver	2	2	_	-	ဗ	-	,	,	,	-	,
Tachograph etc offences		-			,				,		
Seat belt offences		-	_		,	,			,		,
Mobile phone offences	•	7	,	,	1	,	,		,	,	,
Parking offences		•	•		,				,		,
Other offences	_	က	12	_	,					_	,
1 Excludes disqualifications for life, until driving test has been taken again and	for which no se	separate figur	gure was availa	ble.							
2 Includes motorway and clearway offences.											

Signal and Direction Offences Traffic direction offences Pedestrian crossing offences Lighting, Construction & Use Offences Lighting offences Construction & use regulations

45 145

<sup>49</sup> 

Tune of offence 1997 1998 1999 3 2001 3 2007	1997	1998	1999 3	2000 3	2001 3	2002	2003 3	2004/053	2005/06 3	2005/06 3 2006/07 3
Numbers:		3	3							
Total notices issued <sup>4</sup>	438,681	396,626	296,368	185,987	179,553	164,037	142,951	106,000	96,396	105,305
Parking & waiting offences <sup>1</sup>	342,037	313,290	222,117	122,170	•	107,939		73,342	67,067	
Failing to display a valid excise licence	96,570	83,245	74,185	63,431	62,358	56,015	49,329	32,576	32,287	33,243
Other <sup>2</sup>	74	91	99	386	703	83	37	82	42	6,323
Percentages:										
Total notices issued	100	100	100	100	100	100	100	100	100	100
Parking & waiting offences <sup>1</sup>	78	26	75	99	92	99	92	69	29	62
Failing to display a valid excise licence	22	21	25	34	35	34	35	31	32	32
Other <sup>2</sup>	*	*	*	*	*	*	*	*	*	9

2 Includes vehicle lighting offences, prescribed routes offences, and infringements of the construction and use regulations. Figures for 1995 include clearway offences. 3 Includes estimated data.
4 Total may not sum to constituent parts where figures cannot be broken down

Police fixed penalty notices issued for stationary vehicle offences: subsequent outcome, 1997-2006/07	: stationary	vehicle of	fences: s	npsedneu	t outcome	3, 1997-20	20/90			Table 29
Outcome	1997	1998 <sup>2</sup>	1999	2000	2001	2002	2003	2004/053	2005/06 3	2006/07 <sup>3</sup>
Numbers:										
Total notices issued   Outcome:	438,681	396,626	296,368	185,987	179,553	164,037	142,951	106,000	99,396	105,305
Penalty paid	279,480	261,279	163,931	112,443	108,558	100,178	81,051	64,708	63,881	69,440
No further action:	73,474	62,775	45,649	30,386	35,782	30,027	23,589	18,343	16,003	16,191
Cautioned & excused payment	14,222	14,900	12,557	7,540	7,914	7,333	5,028	6,014	9,578	9,335
Diplomatic privilege/visitor from abroad	9,428	7,248	2,950	1,026	1,268	1,075	894	628	416	1,555
Other reasons	49,824	40,627	30,142	21,820	26,600	21,619	17,667	11,701	6,009	5,301
Hearing requested	684	519	251	257	415	751	205	92	189	953
Fine registered	72,398	72,053	48,919	33,585	33,914	32,124	25,931	16,287	18,406	18,367
Percentages 1:										
Total notices issued	100	100	100	100	100	100	100	100	100	100
Outcome:	9	9	69	79	7	7	G	9	9	99
Perany paid	8	00	3	0 4	0	0	70	6	6	00
No further action:	17	16	18	17	20	18	18	18	16	15
Cautioned & excused payment	က	4	2	4	4	4	4	9	10	6
Diplomatic privilege/visitor from abroad	7	2	1	1	1	1	1	1	*	1
Other reasons	12	10	12	12	15	13	41	12	9	5
Hearing requested	*	*	*	*	*	*	*	*	*	1
Fine registered	17	18	19	19	19	20	20	16	19	18
,										

1 Notices where the outcome is outstanding or could not be separately identified are included in the number of total notices but are excluded from the breakdown of outcomes.

2 Includes 3,399 notices for Lothian & Borders where information on the outcome was estimated.

3 Includes estimated data

Penalty charge notices for	for parking infringements '', 2002-2006/07	ngements''	, 2002-2006/C			Table 30
		% notices is	% notices issued resulting in penalty:	in penalty:	Number of vehicles	
	Total number of		written off or		removed from on-	Revenue
Year	notices issued	paid	cancelled	outstanding	street	(£million) <sup>(2)</sup>
2002	510,105	74	16	10	9,710	13.7
2003	562,891	71	18	11	9,109	14.2
2004/05	513,716	74	15	11	9,125	14.4
2005/06	545,910	71	16	13	8,263	16.9
2006/07	481,930	20	18	12	6,012	13.6

1 Under revised arrangements, most parking infringements in the following council areas are now dealt with as a civil matter: Aberdeen City (from March 2003), City of Edinburgh (from October 1998), Dundee City (from April 2004), Glasgow City (from October 1999), Perth & Kinross (from October 2002) and South Lanarkshire (from February 2005).

2 From penalty charges and vehicle removals.

Penalty charge notices	for parking infringements by council area, 2006/07	ngements k	oy council are	a, 2006/07		Table 31
		% notices is	% notices issued resulting in penalty:	in penalty:	Number of vehicles	
	Total number of		written off or		removed from on-	Revenue
Council	notices issued	paid	cancelled	outstanding	street	(£million) <sup>(2)</sup>
Aberdeen City <sup>(1)</sup>	53,150	£9	17	20	1	1.1
City of Edinburgh	212,763	73	17	10	2,546	5.9
Dundee	30,410	92	6	15	1	6.0
Glasgow City	160,468	99	21	14	3,459	4.9
Perth & Kinross	9,933	78	15	7	2	0.3
South Lanarkshire	15,206	74	15	10	ı	0.5

1 Aberdeen City contracts out the removal of vehicles from the street.

2 From penalty charges and vehicle removals.

Causing death by dangerous driving or careless driving when under the influence of drink or drugs: crimes recorded by the police and persons with a charge proved, 1997/08-2006/07<sup>1</sup>

crimes recorded by the police and persons with a charge proved, 1997/08-2006/07	sons with	a charge <sub>l</sub>	oroved, 1	997/08-20	106/07		þ			Table 32
	1997/98	1998/99	1999/00	2000/01	2001/02	2002/03	2003/04	2004/05	2005/06	2006/07
Crimes recorded by the police	,	7	Ċ	Ċ	0	r.	7	Ç	Ç	7
Causing death by dangerous driving Death by careless driving when under the	<del></del>	4	9	S C	7	<del>,</del>	'n	7	C7	70
infuence of drink or drugs	7	4	7	_	7	7	22	7	_	~
Persons with a charge proved by sentence type <sup>2</sup> Causing death by dangerous driving										
Total	16	16	22	7	23	16	18	29	19	12
Custody	4	6	12	9	13	13	17	27	17	10
Community <sup>3</sup>	ı	က	∞	က	∞	က	•	7	2	1
Monetary	~	က	7	_	7	1	_	ı	ı	2
Other	~	~	1	~	ı	ı	ı	ı	ı	ı
Death by careless driving when under the infuence of drink or drugs										
Total	ဖ	~	7	8	7	•	ო	ιΩ	ო	ιΩ
Custody	2	~	_	2	2	ı	လ	2	က	က
Community <sup>3</sup>	~	ı	_	1	1	1	1	ı	1	_
Monetary	ı	1	I	1	1	1	1	ı	1	_
Other	1	1	ı	1	1	1	ı	1	ı	1

1 The statistics dealing with recorded crime and court proceedings are not directly comparable as a person may be proceeded against for more than one crime involving more than one victim and there is a possibility that the crime recorded by the police will be altered in the course of the judicial proceedings. Also a crime may be recorded by the police in one year and proceedings taken in a subsequent year.

<sup>2</sup> Where these crimes were the main offence involved.

<sup>3</sup> Probation and /or community service.

### Notes on Statistics Used in this Bulletin

### Annexe A - Data sources

## Court proceedings

A1. Statistical information in the Scottish Government Court Proceedings Database is derived from data held on the Criminal History System at the Scottish Police Services Authority (SPSA), previously the Scottish Criminal Records Office (SCRO).

### Recorded crime

A2. The statistical return from which the figures on recorded motor vehicle offences in this bulletin are taken is a simple count of the numbers of crimes and offences recorded by the police. The 8 Scottish forces are included; other police forces, such as the British Transport Police, are not. One return is made for each council area in Scotland and these are aggregated to give the national total. The return is submitted quarterly to the Scottish Government and gives the information as known at the end of each quarter. Thus amendments (such as the deletion of incidents found on investigation not to be criminal) which arise after the end of the year are not incorporated.

### Bail

A3. The source of the statistical data on bail orders available to the Scottish Government is the Scottish Police Services Authority (SPSA). Each day a statistical extract is created at SPSA which picks up records for any bail orders granted three days before which are still associated with live pending cases on the SPSA database. For example, the extract run at the start of a Thursday will pick up any bail orders granted on the Monday of that week which a) have been recorded on the database by the start of Thursday, and b) which are associated with pending cases still live at the start of Thursday. The information covered in the data extracts includes the date of the bail order, the court which made it, the charge(s) involved, the police case reference number and the SPSA reference number of the accused.

### Other

- A4. Information on procurator fiscal conditional offers made for motor vehicle offences is derived from summary data collected by the Crown Office from procurators fiscal.
- A5. Information on police conditional offers made for motor vehicle offences are based on figures provided by police force traffic departments. Estimates have been for missing data.
- A6. Separate statistical returns to the Scottish Government are made annually by each police force for the number of "stationary" offences dealt with by the issue of a fixed penalty notice by the police or traffic wardens. Estimates have been made for missing data.
- A7. Prior to 2004/05, statistics on police conditional offers, police fixed penalty notices and local authority penalty charge notices for parking infringements are only available on a calendar year basis.

- A8. Information on penalty charge notices in Aberdeen City, City of Edinburgh, Glasgow City, Perth & Kinross, Dundee City and South Lanarkshire has been provided by the local authorities in these areas.
- A9. The population figures used as denominators in Table 5 and Chart 5 are the relevant mid-year estimates prepared by the General Register Office for Scotland (GROS).

# Annexe B - Collection and coverage of the court proceedings data

- B1. During the preparation of this bulletin, our validation procedures identified a small number of Sheriff Solemn records which had not been processed correctly for the previous 2005/06 bulletin. The data processing problem appears to have been caused in late 2005 when new Sheriff Solemn court codes were phased in by SPSA (then SCRO) which were subsequently not picked up by our data processing system. We estimate that the impact has been an undercount of around 150 persons with a charge proved from the 2005/06 bulletin, which is around 5 per cent of all Sheriff Solemn Court convictions and around 0.1 per cent of total court convictions.
- B2. The SPSA database which holds information on the outcome of court proceedings is not designed for statistical purposes. It is dependent on receiving timely information from the courts and police force records offices, while some types of outcome, e.g. acquittals, are weeded after a prescribed length of time. A pending case on the CHS is updated in a timely manner but there are occasions when a slight delay may happen. Recording delays of this sort generally affect High Court disposals relatively more than those for other types of court. The figures given in this bulletin reflect the details of court proceedings as made available to and recorded at SPSA, and as provided to the Scottish Government at 22 October 2007. Because of these recording delays, figures for 2006/07, and to some extent earlier years, should be considered provisional on the basis that future bulletins may be able to provide more up to date figures. We estimate that the 2005/06 Bulletin contained an undercount of around 4,200 persons with a charge proved in 2005/06, around 3 per cent of all persons with a charge proved.
- B3. Since the last bulletin in this series was published, High Court cases which were entered too late on to the Criminal History System to be included in the data analysis files covering the period January 2000 to December 2005 have now been added to the Scottish Government court proceedings database, along with other late data for the years 2005 and 2006. Further details of these and other amendments can be obtained from the enquiry point given at the end of this bulletin
- B4. Although every effort has been made to ensure that the data is reliable, the data collected are subject to the errors which may arise in any large scale recording system. Some inconsistencies in the data received cannot currently be corrected, for example persons whose gender has not been recorded or whose age is unknown.
- B5. During parts of 2000, a few police forces are known to have experienced backlogs in recording the outcome of some court proceedings for motor vehicle offences on the SPSA (then SCRO) database. As at the time information on disposals of such offences was generally only retained on the database for a couple of months from the date of disposal before being weeded off, these cases were not included in the extracts of statistical data provided to the Scottish Government. The estimated shortfall in the number of persons proceeded against during 1999/00 and 2000/01 is estimated to be around 3,300 proceedings in total.
- B6. The police record very detailed information on statutory offences but this does not always correspond exactly to the categories in the Scottish Government classification of crimes and offences. The most important example in numerical terms is an offence under Section 41(1)(a) of the Police (Scotland) Act 1967. This offence relates to "any person who assaults, resists, obstructs, molests or hinders a constable..". The Scottish Government classification divides this into 3 categories resisting arrest, serious assault and common assault, but this distinction is not made by the courts. The majority of such cases are thought to have been

classed as common assault, and all the offences under this subsection have been so classified. The same problem arises in relation to a number of other statutes, but at the level of aggregation used in the bulletin the numbers involved in cases where there is a change in the final crime category are thought to be small.

B7. Following the introduction of computerisation of case recording to the sheriff courts, some difficulties were experienced by police force records offices in distinguishing sheriff solemn from sheriff summary cases when recording the disposal information on the SPSA database. Where possible those cases where the court type was incorrect have been identified and appropriate changes made to the data held in the Scottish Government Court Proceedings Database.

# Annexe C - Understanding the Statistics in this Bulletin

C1. Individual offenders may be proceeded against on more than one occasion; on each occasion they may be proceeded against for more than one charge. The units of analysis used in this bulletin are:

# (a) the person or company proceeded against or convicted. (sections 4 to 7)

Persons are counted once for each occasion on which they are proceeded against. If more than one proceeding is disposed of on the same day each occasion will be counted separately. The statistics are therefore not directly comparable with statistics on direct sentenced receptions to penal establishments (see note 21) or with social work authorities' statistics on probation and community service orders. Companies, which also include other bodies corporate, Scottish partnerships and unincorporated associations, constitute less than 1 per cent of the total and references to "persons" include companies, unless otherwise stated.

Where a person is proceeded against for more than one crime or offence, only the *main charge* is counted. The main charge is the one receiving the severest penalty if one or more charges are proved. If more than one charge receives the same (or a combined) penalty, then the main charge is the one judged by the police (who provide the information) to be the most serious. If no charge is proved then the one reaching the furthest stage in proceedings is the main one. A *person with a charge proved* is defined to be one who had a plea of "guilty" accepted, or who was proved guilty of at least one charge as a result of a trial.

# (b) *individual offenders* (section 8)

In the period covered by this bulletin, each offender convicted of a crime, common assault, breach of the peace, racially aggravated conduct or harassment, firearms offences or social security offences will have been recorded by SPSA under a unique reference number. This enables all such convictions to be linked together, so that analysis of the number of convictions per offender in any given year, or the number of their previous convictions can be derived.

# (c) individual offences (Tables 4a, 18 and 19, and section 9)

In addition to analysing persons convicted by the main charge involved, data in relation to individual offences which are proved are also available.

- C2. Generally only the initial outcome is included in the court proceedings statistics, so that, for example, a person fined is regarded as fined even if he or she subsequently goes to prison in default of payment. (The exception to this recording policy is that proceedings for breaches of social work orders community service, probation, etc. are included in Crime Group 6 miscellaneous offences.) Similarly, no account is taken of the outcome of appeals; the exception to this is for those crimes where an appeal is determined prior to publication and the conviction is guashed. Interim decisions such as deferral of sentence are also excluded.
- C3. In the court proceedings statistics, the reference year used is the year in which the person's case is disposed of. So if a person pleads to and is convicted for a charge in 2003/04 but is not sentenced until 2004/05 all events are recorded as occurring in 2004/05. The age of each person is calculated as the date of sentence or acquittal. It is also possible that the offence recorded by the police may be altered as a result of the judicial proceedings, while many offences are dealt with by means other than prosecution, for example through the use of procurator or police conditional offers of fixed penalty. Children aged under 16 are generally referred to the children's hearings system rather than the courts for their alleged offending. Statistics of court proceedings are therefore not directly comparable with the recorded crime statistics.

- C4. Figures for custodial sentences in this bulletin will not agree with those published in the statistical bulletin "Prisons Statistics Scotland" because they count sentences of courts while those in the prisons statistical bulletin count receptions to penal establishments. Direct sentenced receptions to penal establishments (i.e. excluding fine defaulters) are counted differently from custodial disposals in the court proceedings statistics for 2 main reasons. Firstly, in the case of backdated sentences if, after backdating, it is found that the custodial sentence has expired, neither the warrant nor the person sentenced will be taken to prison and thus a reception will not be counted though the sentence will be included in the court statistics. Secondly, if a person is given one or more custodial sentences on each of 2 separate sets of charges from the same court on the same day, this will be counted as 2 custodial sentences in the court statistics but only one direct sentenced reception.
- C5. Figures for sentence lengths imposed include any element imposed for bail aggravation under Section 27(1)(b) of the Criminal Procedure (Scotland) Act 1995, and under Section 16 of the Prisoners and Criminal Proceedings (Scotland) Act 1993 (where the offender committed an offence following release from custody and prior to the end of the previous sentence period imposed).
- C6. Most motor vehicle offences are discovered and recorded as a result of police activity rather than by being reported to the police by the public. Hence the numbers of such offences recorded are mainly determined by the strength and deployment of the police forces.
- C7. The statistics dealing with recorded crime and court proceedings are not directly comparable as a person may be proceeded against for more than one crime involving more than one victim and there is the possibility that the crime recorded by the police may be altered in the course of judicial proceedings. A crime may be recorded by the police in one year and court proceedings concluded in a subsequent year. Crimes committed by children aged under 16 are also generally dealt with through the children's hearings system rather than the courts.

### Annexe D - Definitions and Classifications

D1. The measures available to a court in sentencing a person with a charge proved depend on whether the accused is an adult (21 or over), a young offender (aged 16 but less than 21) or a child (under 16 or under 18 with a current supervisory requirement from a children's hearing) and on whether the court is satisfied on the evidence of 2 medical practitioners that he is suffering from mental disorder. The measures available in 2006/07 included:

# Custodial sentences

- a. Imprison the offender (adults only) or, if the offender has been released from prison on licence following a previous conviction, recall him to prison.
- b. Sentence a young offender to a young offenders institution (YOI) for a period not greater than that of imprisonment which the court could have imposed on an adult.
- c. Recall to YOI an offender who is under supervision following detention in a YOI for a previous offence.
- d. Sentence a young offender under 18 years of age convicted of murder to detention for an indeterminate period. (The effect of these sentences is normally detention or further detention in a young offenders institution.)
- e. Sentence a child to a specified period of detention in a place and on such conditions as Scottish Ministers may direct.

(The Crime and Disorder Act 1998 introduced provisions to allow courts to impose additional post-release supervision on licence where they consider that any existing supervision after the offender's release from custody would not be enough to protect the public from serious harm from the offender. These "extended sentences" can be imposed in indictment cases on sex offenders or on violent offenders who would have received a determinate sentence of four years or more.)

# Community sentences

- f. Impose a probation order with or without various conditions including a requirement to do unpaid work.
- g. Impose a community service order on an adult or young offender requiring him to undertake unpaid work.
- h. Impose a supervised attendance order as a disposal of first instance for those aged 16 and above and currently being piloted in a small number of courts.
- i. Impose a restriction of liberty order: a community sentence introduced by section 5 of the Crime and Punishment (Scotland) Act 1997 and available to courts nationally from 1 May 2002.
- j. Impose a drug treatment and testing order: a measure introduced by the Crime and Disorder Act 1998.
- k. Impose a community reparation order (being piloted since April 2005 in Dundee, Inverness and Inverclyde)
- I. Impose an (criminal) antisocial behaviour order

# Financial penalties

m. Fine the offender.

n. Impose a compensation order requiring the offender to compensate the victim of his crime for any resulting injury, loss or damage.

### Other sentences

- o. Order an absolute discharge (with no conviction recorded in summary procedure) or, following a deferral of sentence, make no order.
- p. Admonish the offender or make an order to find caution.
- q. Remit the disposal of a child to a children's hearing.
- r. Make a guardianship order if the accused is suffering from mental disorder (with no conviction recorded in summary procedure).
- s. Make a hospital order if the accused is suffering from mental disorder (with no conviction recorded in summary procedure) or order the accused to be detained in hospital if he is found to be insane and unfit for trial or insane at the time of the offence.
- t. Make a compulsion order
- D2. The court can impose more than one penalty in appropriate cases. For example, a fine or an order to find caution can be imposed in addition to a more severe penalty. Equipment used in the commission of a crime or offence may also be forfeited. However, the main additional punishments are generally disqualification from holding or obtaining a driving licence and the endorsement of a driving licence. The main charge in such cases is almost always either a motor vehicle offence or the theft of a motor vehicle. Disqualification from driving necessarily involves endorsement of a driving licence. However, for simplicity of presentation, the figures quoted in the bulletin for endorsement do not include cases where a disqualification also applied.

### **Notation**

- D3. The following symbols are used throughout the tables in this bulletin:
  - Nil
  - \* Less than 0.5
  - n/a Not available
- D4. The percentage figures given in tables and charts have been independently rounded, so they may not always sum to the relevant sub-totals or totals.

D5. Contraventions of the law are divided for statistical purposes into crimes and offences, crimes generally being the more serious. The classification of crimes and offences used by the Scottish Government for criminal statistics contains over 300 codes. These are grouped in this bulletin as follows.

CRIMES	
NON-SEXUAL CRIMES OF VIOLENCE	(Also referred to as <b>Violence</b> )
Homicide	Comprises murder and culpable homicide (including the statutory crimes
	of causing death by dangerous driving or causing death by careless
	driving while under the influence of drink or drugs).
Serious assault and attempted murder	Referred for short in the text as "serious assault".
Robbery	Includes offences involving intent to rob.
Other	Includes threats, extortion and cruel and unnatural treatment of children.
CRIMES OF INDECENCY	(Also referred to as <b>Indecency</b> ).
Rape and attempted rape	-
Indecent assault	-
Lewd & indecent behaviour	Comprises lewd & indecent practices against children, indecent
Other	exposure.  Includes offences connected with prostitution, incest and sexual
Other	intercourse with girls aged under 16.
CRIMES INVOLVING DISHONESTY	(Also referred to as <b>Dishonesty</b> )
Housebreaking	Includes business as well as domestic premises.
Theft by opening a lockfast place	moduce puemices as well as demiced premises.
Theft of a motor vehicle	_
Shoplifting	-
Other theft	Includes theft of pedal cycles.
Fraud	Includes statutory fraud, except social security benefit fraud.
Other	Includes forgery, reset and embezzlement.
FIRE-RAISING, VANDALISM ETC	
Fire-raising	-
Vandalism	Includes malicious mischief, vandalism and reckless conduct with
	firearms.
OTHER CRIMES	
Crimes against public justice	Includes perjury, contempt of court, bail offences and failing to appear at
Handling on offensive weenen	court.
Handling an offensive weapon	Comprises carrying offensive weapons, restriction of offensive weapons legislation. (This crime category was previously included under the non-
	sexual crimes of violence group.)
Drugs	Includes importation, possession and supply of controlled drugs.
Other	Includes conspiracy and explosives offences.
OFFENCES	
MISCELLANEOUS OFFENCES	
Common assault	Also sometimes termed petty assault or minor assault
Breach of the peace	-
Drunkenness	
Breach of social work orders	Breach of probation, community service, restriction of liberty and
Othor	supervised attendance orders.
Other	Includes offences against local legislation, Revenue and Excise Acts, Licensing Acts, Wireless Telegraphy Acts / Communication Acts.
MOTOR VEHICLE OFFENCES	Licensing Acts, wheless relegiating Acts / Communication Acts.
Dangerous and careless driving	Prior to 1992 this was known as "reckless and careless driving".
Drunk driving	Comprises driving or in charge of motor vehicle while unfit through drink
	or drugs, blood alcohol content above limit and failing to provide breath,
	blood or urine specimens.
Speeding	Includes the small number of motorway and clearway offences, as these
	are mostly speeding-related.
Unlawful use of vehicle	Comprises driving while disqualified, without a licence, insurance, test
	certificate, vehicle tax and registration and identification offences.
Vehicle defect offences	Comprises construction and use and lighting offences.
Other	Includes parking, record of work offences, neglect of traffic directions,
	failing to stop after accident and mobile phone offences.

### SCOTTISH GOVERNMENT STATISTICIAN GROUP

### **OUR AIM**

To provide relevant and reliable information, analysis and advice that meet the needs of government, business and the people of Scotland.

#### **OBJECTIVES**

- 1. To produce statistics and analysis relevant to user needs by
  - Developing our understanding of customer requirements to ensure statistics are kept relevant and analysis is well targeted;
  - Developing the range of statistics and analysis we produce;
  - Where practicable improving timeliness;
  - Providing more statistics disaggregated by age, gender and ethnicity;
  - · Developing more data for small areas through the Neighbourhood Statistics project;
  - Contributing to production of comparable statistics across the UK and internationally.
- 2. To ensure effective use of our statistics by
  - Contributing more directly to policy processes inside and where possible outside government;
  - Improving access to and presentation of data and analysis;
  - Improving the advice provided on statistics.
- 3. To work effectively with users and providers by
  - Maintaining arrangements to consult and involve users and providers;
  - Involving users and providers in planning developments in outputs and processes;
  - Minimising the burden on data providers through dropping or streamlining collections as appropriate, to ensure the benefits of the information justify the costs of collection.
- 4. To develop the quality of statistics by
  - Assuring and improving quality as an integral part of data collection and analysis and through regular reviews in line with National Statistics quality strategy;
  - Developing statistical methods, systems and classifications;
  - Working with the rest of the Government Statistical Service to develop joint approaches/solutions where appropriate.
- 5. To assure the integrity of statistics by
  - Maintaining and promoting integrity through implementation of the National Statistics Code of Practice and related protocols;
  - Safeguarding the confidentiality of data subjects.
- 6. To ensure the efficient and effective delivery of statistics products and services by
  - Making best use of all sources including administrative sources;
  - Working with other analysts to maximise the contribution of our own and other analysts' work;
  - · Ensuring value for money;
  - · Making best use of Information and Communications Technology;
  - Ensuring effective communication within the Statistician Group.
- 7. To develop our workforce and competences
  - Ensuring recruitment of staff with the necessary skills and potential;
  - · Ensuring development of expertise amongst existing staff;
  - Promoting and upholding the standards of the statistics profession.

### This is a National Statistics publication

"This is a National Statistics publication. It has been produced to high professional standards set out in the National Statistics Code of Practice Protocol - see www.statistics.gov.uk/about\_ns/cop/default.asp

These statistics undergo regular quality assurance reviews to ensure that they meet customer needs. They are produced free from any political interference."

Details of pre-release access will be provided in the Scottish Government Statistics Website under 'Forthcoming Releases'

#### Correspondence and enquiries

Enquiries on < Title of publication > should be addressed to:

Howard Hooper

Scottish Government Justice Analytical Services Court Affairs, Prisons and Offenders Team

Area 1WR St Andrew's House **EDINBURGH EH1 3DG** 

Telephone: (0131) 244 2227; Fax: (0131) 244 2109 e-mail: howard.hooper@scotland.gsi.gov.uk

General enquiries on Scottish Government statistics can be addressed to:

Ryan Stewart

Office of the Chief Statistician Scottish Government

3 Floor West Rear, St Andrews House

EDINBURGH EH1 3DG

Telephone: (0131) 244 0442; Fax: (0131) 244 2223 e-mail: statistics.enquiries@scotland.gsi.gov.uk

Advice on specific areas of Scottish Government statistical work can be obtained from staff at the telephone numbers given below:

### **Scottish Government Statistics contacts**

Agricultural census and labour force	(0131) 244 6150
Business	(0141) 242 5446
Community Care	(0131) 244 3777
Courts and law	(0131) 244 2227
Environment	(0131) 244 0445
Equality	(0131) 244 0324
Fisheries	(0131) 244 6441
Further and Higher Education	(0141) 242 0273
Health	(0131) 244 3432
Housing	(0131) 244 7236
Income, Tax and Benefits	(0131) 244 2583
Labour market	(0141) 242 5446
Local government finance	(0131) 244 7033
Planning	(0131) 244 0439
Prisons	(0131) 244 2147
Recorded crime	(0131) 244 2635
Schools – pupils and teachers	(0131) 244 1689
Schools – qualifications	(0131) 244 0315
Scottish Government personnel	(0131) 244 3926
Scottish Neighbourhood Statistics	(0131) 244 0442
The Economy	(0131) 244 2234
Transport	(0131) 244 7255
If you would like to be consulted about now	

#### Other contacts for Scottish statistics

Other contacts for Coother statistic	<i>,</i>
Forestry Commission	(0131) 314 6337
General Register Office for Scotland	(0131) 314 4243
<ul> <li>Vital statistics and publications</li> </ul>	
- Population statistics, census statistics	(0131) 314 4254
or digital boundary products	
The Scottish Funding Councils for	(0131) 313 6575
Higher and Further Education	

For general enquiries about National Statistics in the United Kingdom Government contact the National Statistics Public Enquiry Service on

#### 020 7533 5888

minicom: 01633 812399 Email: info@statistics.gov.uk

Fax: 01633 652747

Letters: room DG/18, 1 Drummond Gate,

LONDON SW1V 2QQ

You can also find National Statistics on the internet go to www.statistics.gov.uk

If you would like to be consulted about new or existing statistical collections or receive notification of forthcoming statistical publications, please register your interest on the Scottish Government ScotStat website at www.scotland.gov.uk/Topics/Statistics/scotstat

Current contact points, e-mail addresses and the publications listed below as well as a range of other statistical publications can be found on the Scottish Government Web site at www.scotland.gov.uk/stats

Further information on the General Register Office for Scotland is available on the website www.gro-scotland.gov.uk

### Most recent Statistical Publications relating to the Crime and Justice theme

Ref no. (ISBN)	Title	Last published	Price
978 0 7559 6799 5	Reconvictions of Offenders Discharged from Custody or Given Non- Custodial Sentences in 2003/04, Scotland	Oct-07	
978 0 7559 6713 1	Recorded Crimes and Offences Involving Firearms, Scotland, 2006-07	Oct-07	
	Prison population projections, Scotland 2007-2008 to 2016-2017	Nov-07	
978 0 7559 6839 8	Domestic Abuse Recorded by the Police in Scotland, 2006-07	Nov-07	
978 0 7559 6890 9	Criminal Justice Social Work Statistics 2006-07	Dec-07	
978 0 7559 6917 3	Homicide in Scotland 2006/07	Dec-07	

Additional copies of these publications may be purchased from Scottish Government Publication Sales, Blackwell's Bookshop, 53 South Bridge, Edinburgh, EH1 1YS, Telephone: 0131 622 8283 or 0131 622 8258, Fax: 0131 557 8149. Cheques should be made payable to 'Blackwell's Bookshop'.

### Complaints and suggestions

If you are not satisfied with our service, please write to the Chief Statistician, Mr Rob Wishart, 3R.01, St Andrews House, Edinburgh, EH1 3DG, Telephone: (0131) 244 0302, e-mail rob.wishart@scotland.gsi.gov.uk. We also welcome any comments or suggestions that would help us to improve our standards of service.

ISSN 0264 1178 ISBN 978 0 7559 7130 5

Price £2.00

Crown Copyright

Brief extracts from the Crown Copyright material in this publication may be reproduced provided the source is fully acknowledged.

