

GDP was flat (0.0%) in the second quarter of 2022

Gross Domestic Product remained flat at 0.0% during April to June.

During this period UK GDP decreased by -0.1%.

Scottish GDP rose by 3.5% over the year

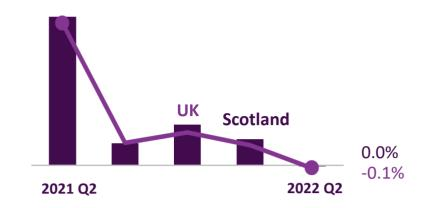
Compared to the same time last year (2021 Q2), Scottish GDP has increased 3.5%.

Equivalent UK change over the year was 2.9%.

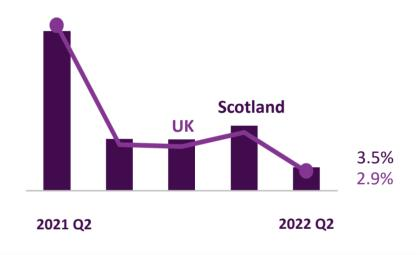
Strong quarter for Construction

In 2022 Q2, output in the Construction sector increased by 2.3%, output in the Production sector decreased by -0.5% and Services sector output decreased by -0.1%.

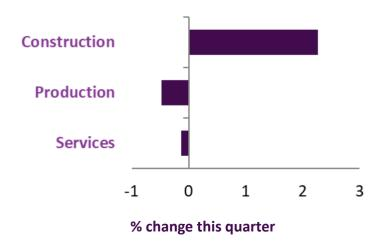
Change in GDP compared to last quarter



Change in GDP compared to the same quarter last year



Quarterly growth in industry sectors





Calendar year GDP growth



1999 2021

Supporting documents

What are you looking for?	Where is it?
Longer summary	Main publication
The data underlying this summary back in time	Open data platform or Excel tables
Information on revisions	Revision policy
How the figures are calculated	Methodology paper
What data sources are used	Sources catalogue

Upcoming Scottish Economic Statistics

28 September Monthly GDP, July 2022

2 November

GDP Quarterly National Accounts, 2022 Q2 Monthly GDP, August 2022

30 November

GDP Quarterly First Estimate, 2022 Q3 Monthly GDP, September 2022

21 December

Monthly GDP, October 2022

GDP grew 7.4% in 2021

Between 2020 and 2021 (taking all four quarters of each year), Scottish GDP increased by 7.4%.

Equivalent UK change in 2021 was 7.4%.

More information is available in supporting documents

Information on the data behind this summary and on the methodology used for calculating these figures is available.

Links to key documents are available at gov.scot/gdp

Revisions to GDP

This publication has no revisions, compared to the 2022 Q1 Quarterly National Accounts, published on 27 July 2022.

The 2 November publication of Quarterly National Accounts will include an updated second estimate of GDP growth for 2022 Q2 and revisions to previous quarters.

