COVID-19 Scotland daily update

21 April, 2020

Overall update

Here is the daily report for COVID-19 in Scotland for Tuesday, 21 April 2020. For the full dashboard, including comparisons with other countries, please visit here.

Deaths:

The death toll is currently 985.

The number of new deaths reported today was 70, which represents a 7.7% increase on yesterday's total. The average daily growth rate for new deaths measured over the last 7 days was -19.6%, but the 95% confidence interval includes zero growth.

Cases:

The total number of cases is currently 8,672.

The number of new cases today is 222, which represents a 2.6% increase on yesterday's total.

The average daily growth rate for new cases measured over the last 7 days was -7.2%, but the 95% confidence interval includes zero growth.

Cases per capita (measured per 10,000 head of population):

The highest incidence over the last day was 0.7, which occurred in Forth Valley.

The highest cumulative incidence is 26.1, which is in Tayside.

Health Boards*:

The largest increase in cases in absolute terms by health board was 65 cases, which occurred in Greater Glasgow and Clyde.

The largest relative increase in cases was 5.5%, which occurred in Grampian, Shetland and Orkney.

The fastest average daily growth rate for new cases over the past 7 days was +11.0%, which occurred in Forth Valley. The 95% confidence interval includes zero growth.

Tests:

The total number of tests reported is 41,699.

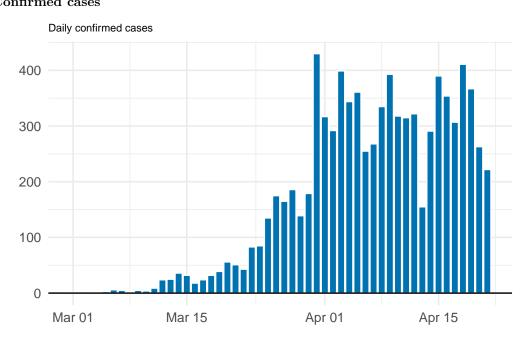
The total number of positive cases to date is 8,672.

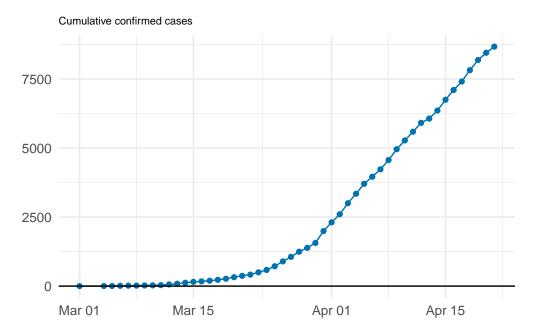
The percentage of tests which were positive is currently 20.8%.

*To enhance graph readability and to account for cases being reallocated across health boards, the following health boards are grouped together: Grampian, Shetland and Orkney; Highland and Western Isles.

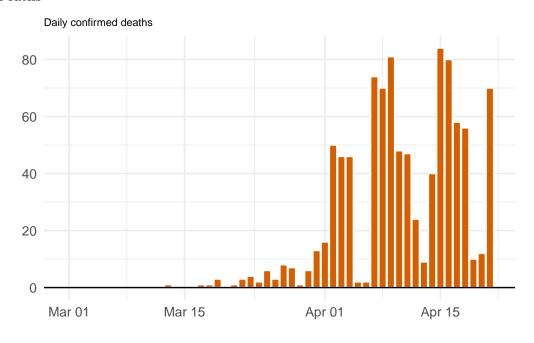
The data in this report are provided by Health Protection Scotland and published daily by the Scottish Government here. This report has been compiled in collaboration between members of the Epigroup and EERA groups at the University of Edinburgh.

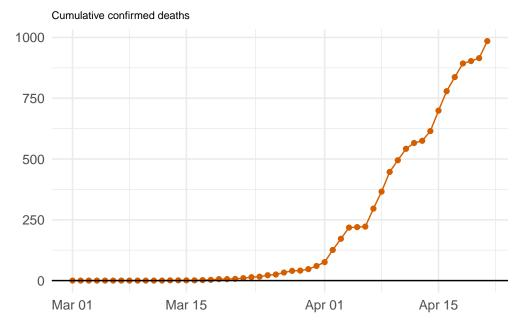
Plots
Confirmed cases



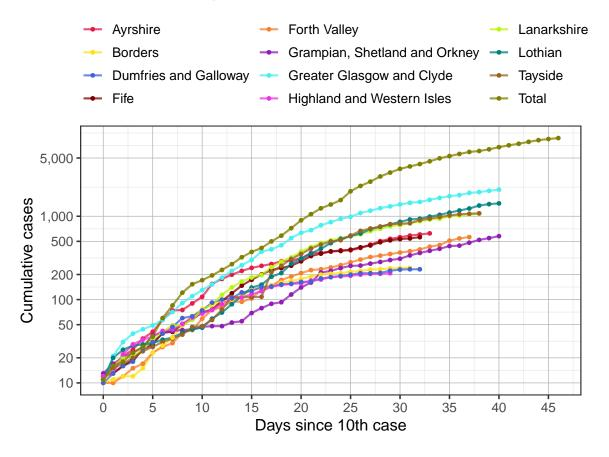


Deaths

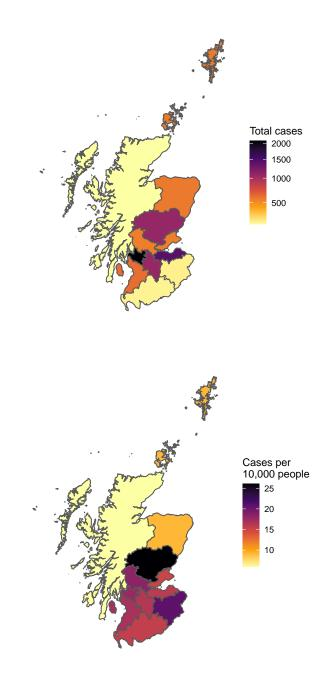




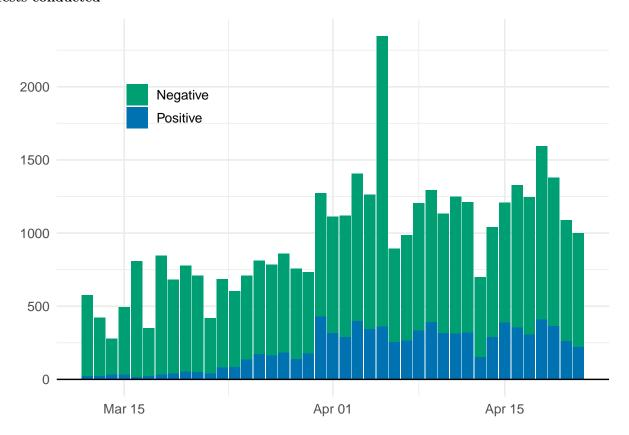
Cumulative confirmed cases by Health Board in Scotland



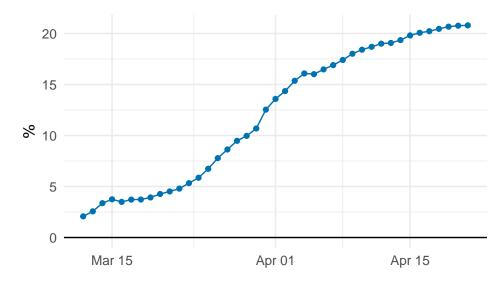
Maps



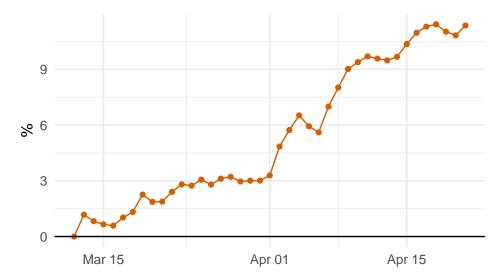
Tests conducted



Confirmed cases per test conducted

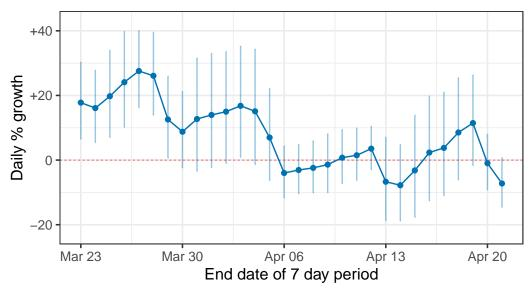


Deaths per confirmed case

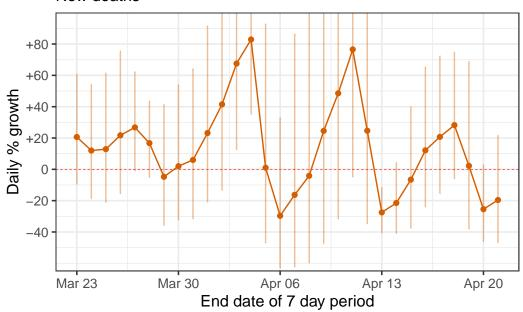


Epidemic growth rates

Daily growth estimated over 7 day window New cases



New deaths



New cases

